Tuberculosis surveillance and monitoring in Europe 2015



Estonia

Total population at 1 January 2008 by EUROSTAT: 1320 174

Tuberculosis case notifications, 2013

Total number of cases	286		
Notification rate per 100 000	2	21.7	
New* & relapses	263		
New* & relapses notification rate per 100 000	19.9		
Pulmonary	268	(93.7%)	
of which smear-positive	130	(48.5%)	
of which laboratory confirmed	215	(80.2%)	
Laboratory-confirmed TB cases	223	(78.0%)	
Mean age of new native TB cases	46.1	46.1 years	
Mean age of new foreign TB cases	61.5	61.5 years	
Foreign origin of all TB cases	43	(15.0%)	
New (not previously treated)	225	(78.7%)	

^{*} Cases with unknown previous treatment included as new cases.

Drug resistance surveillance & TB-HIV co-infection, 2013

Completeness of DRS data*	Yes	
Completeness of HIV data**	Yes	
Case-linked data reporting	Yes	
Cases with DST results	220	(98.7%)
Estimated MDR N, (best-low-high)	64-49-78	
Pulmonary MDR cases	50	(23.6%)
of which XDR cases	8	(16.0%)
All MDR cases	50	(22.7%)
of which XDR cases	8	(16.0%)
TB cases tested for HIV	276	(96.5%)
HIV-positive TB cases	36	(13.0%)
of these on antiretroviral therapy	24	(66.7%)

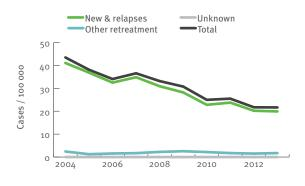
^{*} National coverage 100% or culturing 90%, C+/All TB cases 50%, DST done for C+ 75%, EQA 95%
** More than 50% of TB cases tested for HIV.

Treatment outcome monitoring

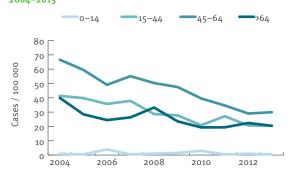
Geographical coverage	Na	tional		
Outcome cohort	New culture positive pulmonary TB cases notified in 2012*		All MDR TB cases notified in 2011**	
Case-linked data reporting	,	Yes		
Cases notified	185		78	
Success	112	(60.5%)	39	(50.0%)
Died	30	(16.2%)	15	(19.2%)
Failed	1	(0.5%)	5	(6.4%)
Lost to follow up	13	(7.0%)	11	(14.1%)
Still on treatment	29	(15.7%)	8	(10.3%)
Not evaluated	0	(0.0%)	0	(0.0%)

^{*} Treatment outcome as presented is treatment outcome after 12 months.

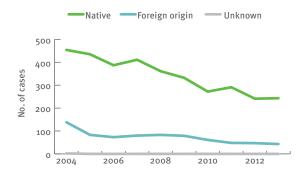
Tuberculosis notification rates by treatment history, 2004-2013



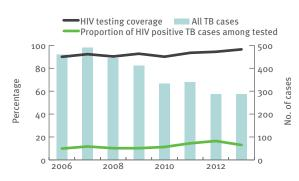
New TB cases and relapses - notification rates by age group, 2004-2013



Tuberculosis cases by geographical origin, 2004-2013



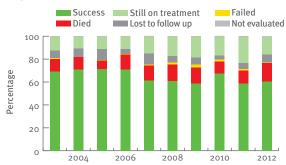
TB-HIV co-infection, 2006-2013



MDR TB cases by previous treatment history, 2004–2013



Treatment outcome, new pulmonary culture-positive cases, 2003-2012



Source: European Centre for Disease Prevention and Control/WHO Regional Office for Europe. Tuberculosis surveillance and monitoring in Europe 2015. Stockholm: ECDC; 2015 © European Centre for Disease Prevention and Control, 2015

^{**} Treatment outcome as presented is treatment outcome after 24 months.