Tuberculosis surveillance and monitoring in Europe 2017



Croatia

Total population on 10 August 2016 by EUROSTAT: 4225316

Tuberculosis case notifications, 2015

Total number of cases	486	
Notification rate per 100 000	11.5	
New* & relapses	484	
New* & relapses notification rate per 100 000	11.5	
Pulmonary	437	(89.9%)
of which microscopy-positive	250	(57.2%)
of which laboratory confirmed	368	(84.2%)
Laboratory-confirmed TB cases	385	(79.2%)
Mean age of new native TB cases	53.6 years	
Mean age of new foreign TB cases	60.7 years	
Foreign origin of all TB cases	74	(15.2%)
New (not previously treated)	358	(73.7%)

^{*} Cases with unknown previous treatment included in new cases.

Drug resistance surveillance & TB-HIV co-infection, 2015

Completeness of DRS data*	Yes	
Completeness of HIV data**	-	
Case-linked data reporting	Yes	
Cases with DST results	357	(92.7%)
Estimated MDR N, (best-low-high)	0-0-0	
Pulmonary MDR TB cases notified	1	(0.3%)
of which XDR TB cases	0	(0.0%)
Notified MDR TB	1	(0.3%)
of which XDR TB cases	0	(0.0%)
TB cases tested for HIV	-	-
HIV-positive TB cases	-	-
of these on antiretroviral therapy	-	-

^{*} National coverage 100% or culturing 90%, C+/All TB cases 50%, DST done for C+ 75%, EQA 95%.

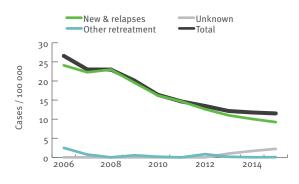
** More than 50% of TB cases tested for HIV.

Treatment outcome monitoring

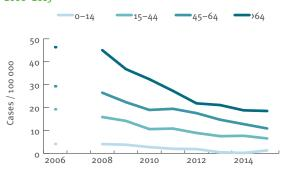
Nat	ional		
New culture positive pulmonary TB cases notified in 2014*		All MDR TB cases notified in 2013**	
١	/es		
299		0	
210	(70.2%)	0	0
50	(16.7%)	0	0
1	(0.3%)	0	0
5	(1.7%)	0	0
7	(2.3%)	0	0
26	(8.7%)	0	0
	New cultipulmona notified 2210 50 1 5 7	pulmonary TB cases notified in 2014* Yes 299 210 (70.2%) 50 (16.7%) 1 (0.3%) 5 (1.7%) 7 (2.3%)	New culture positive pulmonary TB cases notified in 2014* Yes 299 210 (70.2%) 0 50 (16.7%) 0 1 (0.3%) 0 5 (1.7%) 0 7 (2.3%) 0

^{*} Treatment outcome as presented is treatment outcome after 12 months.

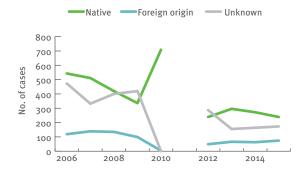
Tuberculosis notification rates by treatment history, 2006-2015



New and relapsed TB cases - notification rates by age group, 2006-2015



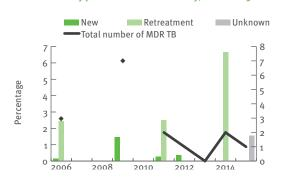
Tuberculosis cases by geographical origin, 2006-2015



TB-HIV co-infection, 2006-2015

Data not available

MDR TB cases by previous treatment history, 2006-2015



Treatment outcome, new culture-confirmed pulmonary TB cases,



Source: European Centre for Disease Prevention and Control/WHO Regional Office for Europe. Tuberculosis surveillance and monitoring in Europe 2017. Stockholm: ECDC; 2017

^{**} Treatment outcome as presented is treatment outcome after 24 months.