Netherlands

Population (January 2013):	16 779 575		
Human development Index (2013):	0.915		
HAV vaccine recommendations:	Hepatitis A vaccine is not part of the routine childhood immunisation programme.		
Seroprevalence studies by quality score:	score 0: 0 study score 1: 3 study score 2: 2 studies		
Seroprevalence studies timeframe:	1977–2004		

Seroprevalence assessment: **very low** Incidence assessment: **very low** Susceptibility in adults: **high**

Seroprevalence levels reported in 1977 (Frezner 1979) indicate low endemicity levels, with about 36% seropositivity among 20–29 years old and 64% among 30–39 years old. One study (Termorshuizen 2000) conducted in 1999 reported 20% seroprevalence in the age group 15–49. Two studies published after 2000 both suggest that the Netherlands should be considered a very low endemicity country. Transition from low to very low endemicity most likely happened during the early 1990s.

Netherlands_Table 1. Hepatitis A seroprevalence level by time period

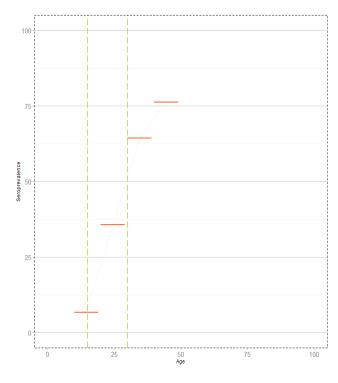
	Very low endemicity	Low endemicity	Intermediate endemicity
1975–1989			
1990–1999			
2000–2013			

Studies published since the 1990s report incidence levels always below 10 cases per 100 000 (Figure 2). Between 2006 and 2012, TESSy data show reported hepatitis A incidence to be below 2 cases per 100 000. The current level of incidence is in line with the very low endemicity level assessed through seroprevalence surveys.

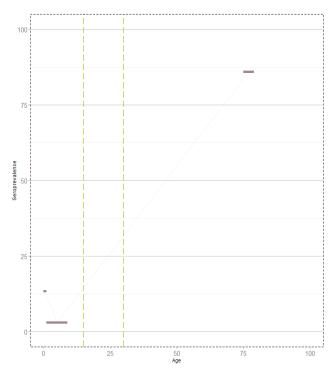
The susceptibility among adults has to be considered high, with at least 60% susceptible population by 30 years and around 40% susceptibility at 50 years of age.

Netherlands_Figure 1 (panel a). Summary of seroprevalence in the Netherlands, by age and time period.

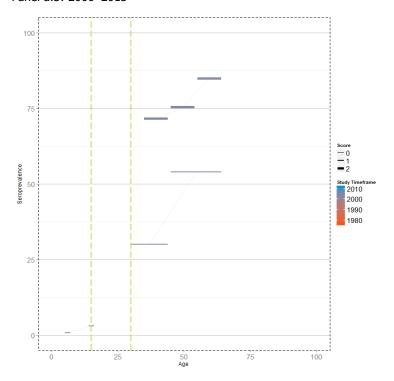
Panel a.1: 1975-1989



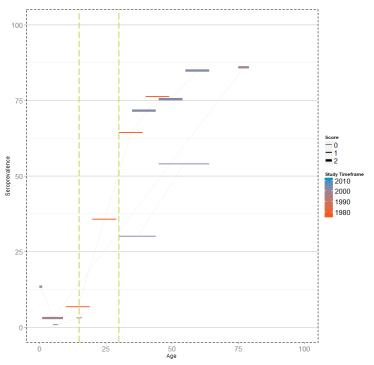
Panel a.2: 1990-1999



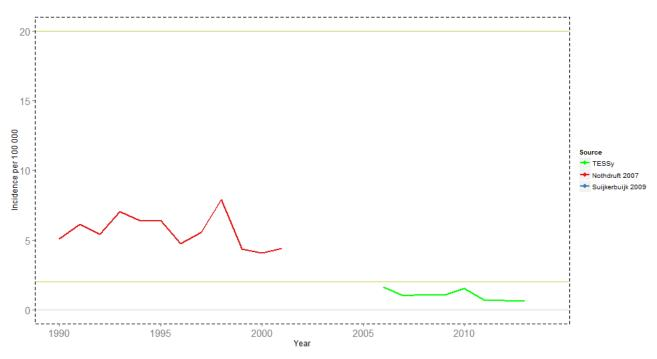
Panel a.3: 2000-2013



Netherlands_Figure 1 (panel b). Summary of seroprevalence in the Netherlands, by age and time period (1975-2013)



Netherlands_Figure 2. Reported incidence of hepatitis A, the Netherlands, 1989–2013



Bibliography

- 1. Baaten GG, Sonder GJ, Dukers NH, Coutinho RA, Van den Hoek JA. Population-based study on the seroprevalence of hepatitis A, B, and C virus infection in Amsterdam, 2004. J Med Virol. 2007 Dec;79(12):1802-10.
- 2. Froesner GG, Papaevangelou G, Buetler R. Antibody against hepatitis A in seven European countries. I. Comparison of prevalance data in different age groups. Am J Epidemiol. 1979;110(1):63-9.
- 3. Nothdurft HD, Dahlgren AL, Gallagher EA, Kollaritsch H, Overbosch D, Rummukainen ML, et al. The risk of acquiring hepatitis A and B among travelers in selected Eastern and Southern Europe and non-European Mediterranean countries: Review and consensus statement on hepatitis A and B vaccination. J Travel Med. 2007;14(3):181-7.

- 4. Richardus JH, Vos D, Veldhuijzen IK, Groen J. Seroprevalence of hepatitis A virus antibodies in Turkish and Moroccan children in Rotterdam. J Med Virol. 2004 Feb;72(2):197-202.
- 5. Suijkerbuijk AW, Lindeboom R, van Steenbergen JE, Sonder GJ, Doorduyn Y. Effect of hepatitis A vaccination programs for migrant children on the incidence of hepatitis A in The Netherlands. Eur J Public Health. 2009 Jun;19(3):240-4.
- 6. Termorshuizen F, Dorigo-Zetsma JW, de Melker HE, van den Hof S, Conyn-Van Spaendonck MA. The prevalence of antibodies to hepatitis A virus and its determinants in The Netherlands: a population-based survey. Epidemiol Infect. 2000 Jun;124(3):459-66.
- 7. Veldhuijzen IK, van Driel HF, Vos D, de Zwart O, van Doornum GJ, de Man RA, et al. Viral hepatitis in a multi-ethnic neighborhood in the Netherlands: results of a community-based study in a low prevalence country. Int J Infect Dis. 2009 Jan;13(1):e9-e13.
- 8. Whelan J, Sonder G, van den Hoek A. Declining incidence of hepatitis A in Amsterdam (The Netherlands), 1996-2011: second generation migrants still an important risk group for virus importation. Vaccine. 2013 Apr 3;31(14):1806-11.