Tuberculosis surveillance and monitoring in Europe 2015



Portugal

Total population at 1 January 2013 by EUROSTAT: 10 484 679

Tuberculosis case notifications, 2013

Total number of cases	2 393		
Notification rate per 100000	22	22.8	
New* & relapses	2 338		
New* & relapses notification rate per 100 000	2:	22.3	
Pulmonary	1686	(70.5%)	
of which smear-positive	1066	(63.2%)	
of which laboratory confirmed	1 261	(74.8%)	
Laboratory-confirmed TB cases	1 453	(60.7%)	
Mean age of new native TB cases	49.5	49.5 years	
Mean age of new foreign TB cases	40.2	40.2 years	
Foreign origin of all TB cases	389	(16.3%)	
New (not previously treated)	2 209	(92.3%)	

^{*} Cases with unknown previous treatment included as new cases.

Drug resistance surveillance & TB-HIV co-infection, 2013

Completeness of DRS data*	No	
Completeness of HIV data**	Yes	
Case-linked data reporting	Yes	
Cases with DST results	1 033	(71.1%)
Estimated MDR N, (best-low-high)	23-12-34	
Pulmonary MDR cases	14	(1.5%)
of which XDR cases	4	(28.6%)
All MDR cases	15	(1.5%)
of which XDR cases	4	(26.7%)
TB cases tested for HIV	1710	(71.5%)
HIV-positive TB cases	248	(14.5%)
of these on antiretroviral therapy		

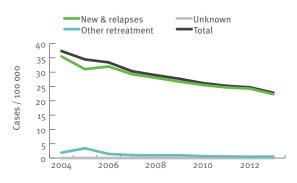
^{*} National coverage 100% or culturing 90%, C+/All TB cases 50%, DST done for C+ 75%, EQA 95%
** More than 50% of TB cases tested for HIV.

Treatment outcome monitoring

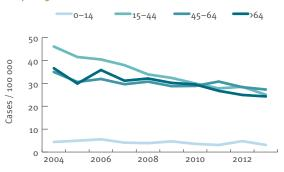
Geographical coverage	Nat	ional		
Outcome cohort	New culture positive pulmonary TB cases notified in 2012*		All MDR TB cases notified in 2011**	
Case-linked data reporting	١	es/es		
Cases notified	1 4 4 8		38	
Success	1142	(78.9%)	19	(52.8%)
Died	92	(6.4%)	3	(8.3%)
Failed	0	(0.0%)	0	(0.0%)
Lost to follow up	30	(2.1%)	4	(11.1%)
Still on treatment	139	(9.6%)	5	(13.9%)
Not evaluated	45	(3.1%)	5	(13.9%)

^{*} Treatment outcome as presented is treatment outcome after 12 months.

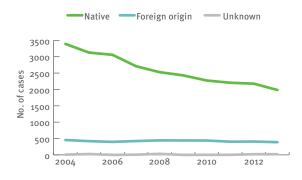
Tuberculosis notification rates by treatment history, 2004-2013



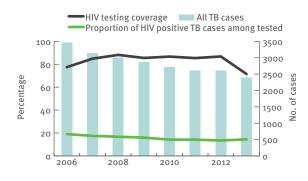
New TB cases and relapses - notification rates by age group, 2004-2013



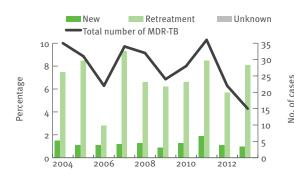
Tuberculosis cases by geographical origin, 2004-2013



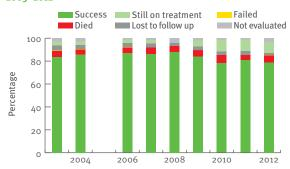
TB-HIV co-infection, 2006-2013



MDR TB cases by previous treatment history, 2004–2013



Treatment outcome, new pulmonary culture-positive cases, 2003-2012



Source: European Centre for Disease Prevention and Control/WHO Regional Office for Europe. Tuberculosis surveillance and monitoring in Europe 2015.

Stockholm: ECDC; 2015 © European Centre for Disease Prevention and Control, 2015

^{**} Treatment outcome as presented is treatment outcome after 24 months.