# **Tuberculosis surveillance and** monitoring in Europe 2018.



## 2016 data

## Romania

Total population at 22 September 2017 by EUROSTAT: 19870647

## Tuberculosis case notifications, 2016

	,		
Total number of cases	13	617	
Notification rate per 100 000	6	68.5	
New* & relapses	12	12790	
New* & relapses notification rate per 100 000	64.4		
Pulmonary	11523	(84.6%)	
of which microscopy-positive	7 4 5 4	(64.7%)	
of which laboratory confirmed	9 185	(79.7%)	
Laboratory-confirmed TB cases	9517	(69.9%)	
Mean age of new native TB cases	42.9 years		
Mean age of new foreign TB cases	31.8	31.8 years	
Foreign origin of all TB cases	24	(0.2%)	
New (not previously treated)	10741	(78.9%)	

\* Cases with unknown previous treatment included in new cases.

## Drug resistance surveillance & TB-HIV

Completeness of DRS data*	Yes		
Completeness of HIV data**	Yes		
Case-linked data reporting	Yes		
Cases with DST results	8440	(88.7%)	
Estimated RR-TB among notified pulmonary cases N, (best–low–high)	730-670-790		
Pulmonary MDR TB cases notified	458	(5.6%)	
of which XDR TB cases	62	(29.8%)	
Notified MDR TB	463	(5.5%)	
of which XDR TB cases	63	(30.0%)	
TB cases tested for HIV	10634	(78.1%)	
HIV-positive TB cases	287	(2.7%)	
of these on antiretroviral therapy	254	(88.5%)	

\* National coverage 100% or culturing 90%, C+/All TB cases 50%, DST done for C+ 75%, EQA 95%. \*\* More than 50% of TB cases with reported HIV status.

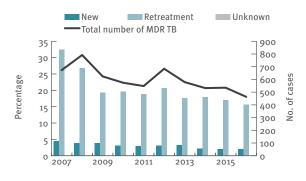
## Tuberculosis notification rates by treatment history, 2007–2016

#### New & relapses Unknown Other retreatment Total 120 100 Cases / 100 000 80 60 40 20 0 2007 2009 2011 2013 2015

## Tuberculosis cases by geographical origin, 2007–2016

Native Foreign origin ----- Unknown 25000 20000 of cases 15000 No. 10000 5000 0 2007 2009 2011 2013 2015

## MDR TB cases by previous treatment history, 2007–2016

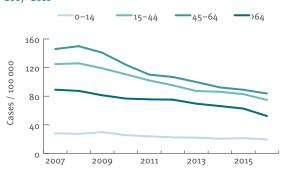


## Treatment outcome monitoring

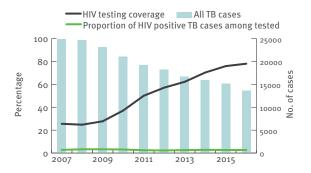
Geographical coverage	Nat	ional		
Outcome cohort	New culture positive pulmonary TB cases notified in 2015*		All MDR TB cases notified in 2014**	
Case-linked data reporting	Y	es		
Cases notified	7 417		532	
Success	6282	(84.7%)	199	(37.4%)
Died	518	(7.0%)	93	(17.5%)
Failed	152	(2.0%)	156	(29.3%)
Lost to follow-up	371	(5.0%)	80	(15.0%)
Still on treatment	89	(1.2%)	4	(0.8%)
Not evaluated	5	(0.1%)	0	(0.0%)

\* Treatment outcome as presented is treatment outcome after 12 months. \*\* Treatment outcome as presented is treatment outcome after 24 months.

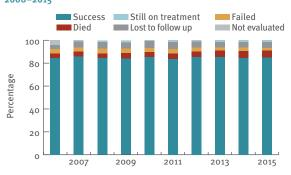
#### New and relapsed TB cases - notification rates by age group, 2007-2016



## TB-HIV co-infection, 2007–2016



Treatment outcome, new culture-confirmed pulmonary TB cases, 2006-2015



Source: European Centre for Disease Prevention and Control/WHO Regional Office for Europe. Tuberculosis surveillance and monitoring in Europe 2018 – 2016 data. Stockholm: ECDC; 2018

© European Centre for Disease Prevention and Control/WHO Regional Office for Europe, 2018