Tuberculosis surveillance and monitoring in Europe 2017



Estonia

Total population at 10th August 2016 by EUROSTAT: 1313271

Tuberculosis case notifications, 2015

Total number of cases	217	
Notification rate per 100 000	16.5	
New* & relapses	206	
New* & relapses notification rate per 100 000	15.7	
Pulmonary	198	(91.2%)
of which microscopy-positive	109	(55.1%)
of which laboratory confirmed	169	(85.4%)
Laboratory-confirmed TB cases	180	(82.9%)
Mean age of new native TB cases	50.8 years	
Mean age of new foreign TB cases	60.5 years	
Foreign origin of all TB cases	38	(17.5%)
New (not previously treated)	170	(78.3%)

^{*} Cases with unknown previous treatment included in new cases.

Drug resistance surveillance & TB-HIV co-infection, 2015

Completeness of DRS data*	Yes	
Completeness of HIV data**	Yes	
Case-linked data reporting	Yes	
Cases with DST results	179	(99.4%)
Estimated MDR N, (best-low-high)	47-36-59	
Pulmonary MDR TB cases notified	36	(21.4%)
of which XDR TB cases	8	(22.9%)
Notified MDR TB	38	(21.2%)
of which XDR TB cases	9	(24.3%)
TB cases tested for HIV	209	(96.3%)
HIV-positive TB cases	26	(12.4%)
of these on antiretroviral therapy	21	(80.8%)

^{*} National coverage 100% or culturing 90%, C+/All TB cases 50%, DST done for C+ 75%, EQA 95%.

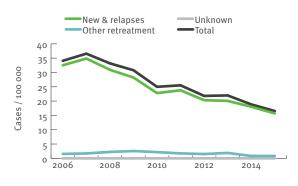
** More than 50% of TB cases tested for HIV.

Treatment outcome monitoring

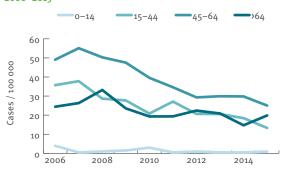
Geographical coverage	Na	tional		
Outcome cohort	New culture positive pulmonary TB cases notified in 2014*		All MDR TB cases notified in 2013**	
Case-linked data reporting	1	Yes		
Cases notified	155		54	
Success	106	(68.4%)	31	(57.4%)
Died	18	(11.6%)	10	(18.5%)
Failed	0	(0.0%)	2	(3.7%)
Lost to follow-up	8	(5.2%)	9	(16.7%)
Still on treatment	23	(14.8%)	2	(3.7%)
Not evaluated	0	(0.0%)	0	(0.0%)

^{*} Treatment outcome as presented is treatment outcome after 12 months.

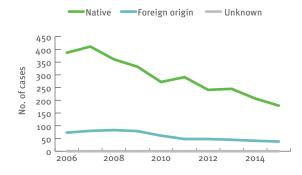
Tuberculosis notification rates by treatment history, 2006-2015



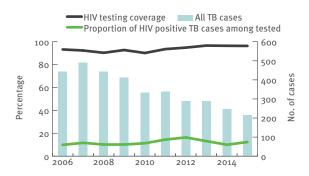
New and relapsed TB cases - notification rates by age group, 2006-2015



Tuberculosis cases by geographical origin, 2006-2015



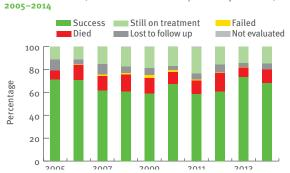
TB-HIV co-infection, 2006-2015



MDR TB cases by previous treatment history, 2006-2015



Treatment outcome, new culture-confirmed pulmonary TB cases,



Source: European Centre for Disease Prevention and Control/WHO Regional Office for Europe. Tuberculosis surveillance and monitoring in Europe 2017. Stockholm: ECDC; 2017

^{**} Treatment outcome as presented is treatment outcome after 24 months.