## **Tuberculosis surveillance and** monitoring in Europe 2017



# Netherlands

Total population at 10th August 2016 by EUROSTAT: 16900726

#### Tuberculosis case notifications, 2015

Total number of cases	8	867	
Notification rate per 100 000	5	5.1	
New* & relapses	8	850	
New* & relapses notification rate per 100 000	5	5.0	
Pulmonary	491	(56.6%)	
of which microscopy-positive	157	(32.0%)	
of which laboratory confirmed	393	(80.0%)	
Laboratory-confirmed TB cases	578	(66.7%)	
Mean age of new native TB cases	47.0	47.0 years	
Mean age of new foreign TB cases	38.1	38.1 years	
Foreign origin of all TB cases	625	(72.1%)	
New (not previously treated)	829	(95.6%)	

\* Cases with unknown previous treatment included in new cases.

### Drug resistance surveillance & TB-HIV

Completeness of DRS data*	Yes	
Completeness of HIV data**	Yes	
Case-linked data reporting	Yes	
Cases with DST results	577	(99.8%)
Estimated MDR N, (best-low-high)	13-5-20	
Pulmonary MDR TB cases notified	9	(2.3%)
of which XDR TB cases	0	(0.0%)
Notified MDR TB	10	(1.7%)
of which XDR TB cases	0	(0.0%)
TB cases tested for HIV	494	(57.0%)
HIV-positive TB cases	36	(7.3%)
of these on antiretroviral therapy	-	-

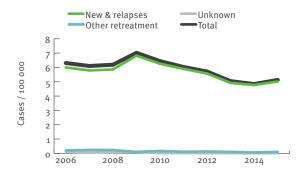
\* National coverage 100% or culturing 90%, C+/All TB cases 50%, DST done for C+ 75%, EQA 95%. \*\* More than 50% of TB cases tested for HIV.

#### Treatment outcome monitoring

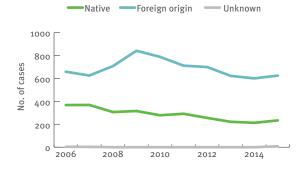
Geographical coverage	Na	tional		
Outcome cohort	New culture positive pulmonary TB cases notified in 2014*			R TB cases 1 in 2013**
Case-linked data reporting	,	Yes		
Cases notified	331		16	
Success	272	(82.2%)	15	(93.8%)
Died	13	(3.9%)	0	(0.0%)
Failed	0	(0.0%)	0	(0.0%)
Lost to follow-up	5	(1.5%)	0	(0.0%)
Still on treatment	5	(1.5%)	0	(0.0%)
Not evaluated	36	(10.9%)	1	(6.3%)

\* Treatment outcome as presented is treatment outcome after 12 months. \*\* Treatment outcome as presented is treatment outcome after 24 months.

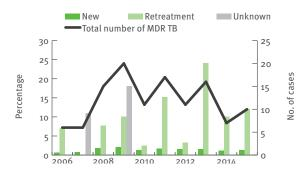




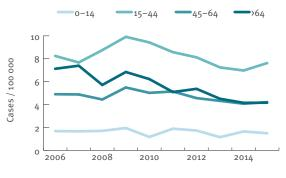
#### Tuberculosis cases by geographical origin, 2006–2015



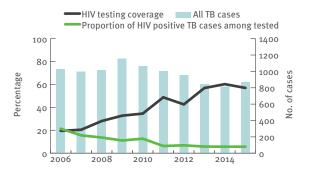
#### MDR TB cases by previous treatment history, 2006-2015



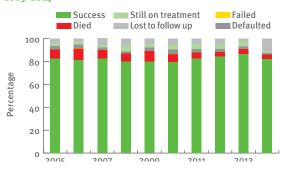
#### New and relapsed TB cases - notification rates by age group, 2006-2015



#### TB-HIV co-infection, 2006–2015



Treatment outcome, new culture-confirmed pulmonary TB cases, 2005-2014



Source: European Centre for Disease Prevention and Control/WHO Regional Office for Europe. Tuberculosis surveillance and monitoring in Europe 2017. Stockholm: ECDC; 2017 © European Centre for Disease Prevention and Control, 2017