Tuberculosis surveillance and monitoring in Europe 2017



Ukraine

Population estimate 2015 by UN Statistical Database: 44823765

Tuberculosis case notifications,2015

Total number of cases	35	304	
Notification rate per100 000	78	78.8	
New* & relapses	30151		
New* & relapses notification rate per100000	67.3		
Pulmonary	32240	(91.3%)	
of which smear positive	-	-	
of which laboratory confirmed	18 4 9 7	(57.4%)	
Laboratory-confirmed TB cases	-	-	
Mean age of new and relapse TB cases	42.5 years		
Mean age of new foreign TB cases	years		
Foreign origin of all TB cases	10	(0.0%)	
New (not previously treated)	23896	(67.7%)	

* Cases with unknown previous treatment included in new cases.

Drug resistance surveillance & TB-HIV

Completeness of DRS data*	No		
Completeness of HIV data**	Yes		
Case-linked data reporting	Yes		
Cases with DST results	6168	(33.3%)	
Estimated MDR N, (best-low-high)	12000-11	000-13000	
Pulmonary MDR TB cases notified	4086	(22.1%)	
of which XDR TB cases	1195	(18.1%)	
TB cases tested for HIV	29749	(98.7%)	
HIV-positive TB cases	6637	(22.3%)	
of these on antiretroviral therapy	3911	(58.9%)	

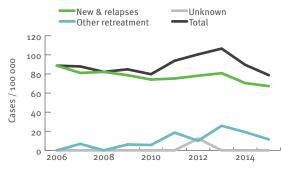
* National coverage 100% or culturing 90%, C+/All TB cases 50%, DST done for C+ 75%, EQA 95%. ** More than 50% of TB cases tested for HIV.

Treatment outcome monitoring

Geographical coverage	National					
Outcome cohort	New and relapsed TB cases notified in 2014*		All MDR TB cases enrolled into MDR treatment in 2013**			
Case-linked data reporting	Yes					
Cases notified	22294		7633			
Success	16109	(72.3%)	2948	(38.6%)		
Died	2324	(10.4%)	1655	(21.7%)		
Failed	1888	(8.5%)	1299	(17.0%)		
Lost to follow-up	1533	(6.9%)	1371	(18.0%)		
Not evaluated	440	(2.0%)	360	(4.7%)		

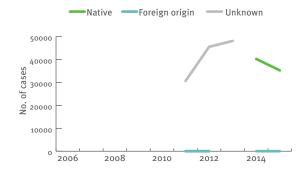
* Treatment outcome as presented is treatment outcome after 12 months. ** Treatment outcome as presented is treatment outcome after 24 months.

Tuberculosis notification rates by treatment history, 2006–2015*

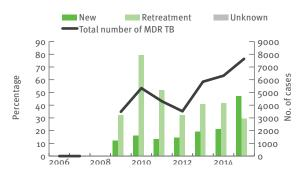


* Starting from 2013 onward cases with unknown history are included in new and relapses.

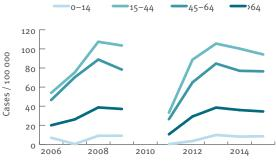
Tuberculosis cases by geographical origin, 2006–2015



MDR TB cases by previous treatment history, 2006-2015

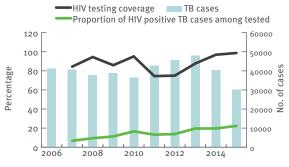


New and relapsed TB cases - notification rates by age group, 2006-2015*



* Data up to 2012 includes new TB cases only

TB-HIV co-infection, 2006–2015



* Since 2015 data on HIV detection are collected for new TB cases and relapses.

Treatment outcome, new and relapsed TB cases, 2005-2014*



Source: European Centre for Disease Prevention and Control/WHO Regional Office for Europe. Tuberculosis surveillance and monitoring in Europe 2017. Stockholm: ECDC; 2017 © European Centre for Disease Prevention and Control, 2017