

## **ECDC** INTERIM RISK ASSESSMENT

## Pandemic (H1N1) 2009 influenza

21 August 2009

## **Table of contents**

Executive summary	
Source, date and type of request	3
Specific question	3
Consulted experts	3
Evidence assessment	3
Risk assessment	3
1 Background	3
2 Important features	
2.1 Basic epidemiology	
2.1.1 Age and sex	
2.2 Disease characteristics	
2.2.1. Modes of transmission	
2.2.2 Spectrum of disease – clinical features	
2.2.3 Asymptomatic cases	
2.2.4 Ease of transmission – effective reproductive number	
2.2.5 Clinical attack rate	
2.2.6 Hospitalisation rate	
2.2.7 Case fatality rate (CFR)	
2.2.8 Planning assumptions	
2.2.9 Risk groups for hospitalisation and severe disease	
2.3 Features of the virus	
2.3.1 Genetic stability	
2.3.2 Susceptibility to antivirals and antiviral resistance	
2.3.3 Pathogenicity of the virus	
2.3.4 Immunity	
2.4 Severity	
2.4.1 Potential worsening of severity	
3 Areas of particular uncertainty	
3.1 Mix of influenza viruses that will be circulating this coming autumn and winter in Europe	
3.2 Likely timing and pattern of spread of the virus in Europe in the summer, autumn and winter	
3.3 Shedding of viruses and infectivity	12
3.4 Proportion of hospitalised cases requiring intensive care and respiratory support	
3.5 Relative and attributable risk of more severe disease	
3.6 Pathological processes underlying severe disease	
Next steps for ECDC	
Date of next planned update	
References	

## **Executive summary**

This interim ECDC risk assessment for Europe points out that the 2009 pandemic influenza A(H1N1) 2009 virus will continue to transmit in a heterogeneous manner but at a low level over the summer in European countries. It is most likely that this will be followed by the proper first wave of a pandemic that will take place in the autumn and winter of 2009–10 and planning should be undertaken on that basis. Exactly what this will mean for Europe is unclear, though there are enough indications from the effects of the pandemic in temperate countries in the southern hemisphere that this will be a serious event for European countries and put particular stress on some health services, especially hospitals. Notable features of the pandemic to date:

- It is impossible to predict exactly when European countries will be affected but a proper first wave seems inevitable for the autumn. The experience in one country (the UK) suggests that countries could be affected considerably earlier in the autumn than happens with seasonal influenza.
- There is much that is similar between the pandemic A(H1N1) and the seasonal influenza that affects Europe each year. However, there are two important differences:
  - when the pandemic waves come to European countries they will result in many more cases at once;
  - there is an under-representation of older people in the pandemic, many, but not all, of whom seem to have some immunity against the pandemic virus (although those few older people that are affected experience the highest rate of severe disease and death of any age group).
- Most of those infected experience a mild self-limiting illness. However, as for seasonal influenza there are some people who experience more severe disease and some of these die despite medical care.
- Because of the large number of cases occurring at once, if only a small proportion of these result in severe illness, that will still be enough to stress hospital healthcare systems.
- There are no reports of unusual presentations or transmission routes for this influenza compared with normal seasonal influenza viruses and there is no indication of risk of infection through food.
- Clinical attack rates are highest in children and younger adults.
- The groups experiencing most of the severe disease, those in the *risk groups*, are people with chronic underlying medical conditions, pregnant women and very young children (under 2 years).
- As for seasonal influenza there are a few people without any known underlying condition and outside other risk groups who are experiencing severe disease.
- Cumulative clinical attack rates over the first major wave of infection in 2009–10 are expected to be in the range of 20% to 30%.
- A reasonable planning estimate for hospitalisation rates in Europe using the overall clinical attack rate as a base is in the in the range 1% to 2%. However, in the winter this seems to rise because of the presence of other respiratory infections.
- Initial experience from countries outside Europe indicates that without preparation this pandemic could severely stress healthcare systems, especially the hospital sector.
- Case fatality rates for Europe are not yet clear. The most accurate observed case fatality rate reported to date from the USA is 0.4%, while in Europe the observed rate in the earliest affected country is 0.3%. However, this is likely to be higher than the true figure which may at present be more in the range of 0.1% to 0.2% of all clinical infections.
- As yet, almost all the pandemic viruses have been sensitive to the antivirals known as oseltamivir and zanamivir (neuraminidase inhibitors) but they are resistant to the adamantanes (amantidine and rimantidine). There have been a few pandemic virus isolates that have been resistant to oseltamivir (though they remain sensitive to zanamivir).
- The current seasonal influenza vaccine which contains a component effective against another A(H1N1) virus is not effective against the new pandemic A(H1N1)v virus.
- It is too early to predict what the mix of pandemic and seasonal influenza viruses will be this autumn, although there will almost certainly be B influenza viruses as they do not compete with the A viruses.

Pandemic viruses are unpredictable, and can change their characteristics as they evolve and perhaps reassort with other influenza viruses, though there is no evidence that this has happened as yet. It remains possible that the pandemic virus could acquire resistance to neuraminidase inhibitors or even become more pathogenic. ECDC will work with Member States, other European Agencies, the Commission, WHO and its other international partners to gather more information to update this risk assessment at intervals. Special attention will be paid to the way the pandemic is developing in the first affected European countries and the temperate southern hemisphere countries.

This risk assessment will be regularly updated as new information becomes available.

## Source, date and type of request

ECDC internal decision, 18 May 2009, latest revision 20 August 2009.

## **Specific question**

Health implications for Europe of the pandemic (H1N1) 2009 influenza.

## **Consulted experts**

Internal ECDC experts.

## **Evidence assessment**

The evidence underlying this risk assessment comes from published data, studies, routine reports and other technical documents of public health organisations and agencies including the World Health Organization (WHO), the United States Centers for Disease Prevention and Control (CDC), and official sources in a number of other affected countries including those in Europe.

ECDC assesses the overall evidence as weak at present as it comes mostly from early observations of the pandemic and reported cases. The proper first wave of the pandemic is only now being observed in the temperate southern hemisphere. A particular difficulty arises from the mild nature of the disease, which means that many infections are undetected and unreported while more severe disease and deaths are likely to be captured in surveillance systems. This means that observed rates or ratios (numbers of hospitalisations or deaths per 100 reported cases) are likely to be biased upwards. They are correct observations but can be misleading for planning purposes.

Topics of prime public health import are dealt with in section 2 and areas of particular uncertainty are listed in section 3.

## Risk assessment

## 1 Background

A new influenza A virus was identified by the United States CDC in April this year in samples from two cases and retrospectively in cases in Mexico [3,24,4].

The basic genetic structure of the virus has been described and this information is available through publicly accessible websites [51,41]. The virus has a number of genetic elements from two different types of swine influenza, but also elements originally from avian and human influenzas that were incorporated into other swine influenza viruses [41,12].

N. American H1N1 (swine/avian/human)

Eurasian swine H1N1

PB2
PB1
PA

HA
NP
NA
NP
NS

PB2
PB1
PA
NP
NA
NP
NS

PB2
PB1
PA
NP
NA
NP
NS

PB2
PB1
PA
NP
NS

PA
NP
NS

Pandemic (H1N1)
2009, combining swine, avian and human viral components

Components

Pandemic (H1N1)
2009, combining swine, avian and human viral components

Figure 1. Genetic origins of the pandemic (H1N1) 2009 virus combining swine, avian and human

However, it is unclear whether the specific reassortment leading to the new virus took place in pigs or humans. In recent years occasional swine influenza infections in humans have been detected through surveillance of humans, especially in North America. Swine influenza viruses with genes from avian, human and swine influenzas have previously been circulating in pigs in the US, and have occasionally been transmitted to humans [47,43,53]. However, those infections have not transmitted efficiently from human to human. In contrast, this new virus is not only infecting humans and causing some disease but it is also transmitting efficiently from human to human<sup>1</sup>. Since the disease has now spread widely to all continents, causing a number of deaths, it clearly meets WHO's criteria for a pandemic influenza strain and should be regarded as a human influenza<sup>2</sup> [56].

WHO and other international agencies are now calling the disease 'pandemic (H1N1) 2009'. The term 'swine flu' is inaccurate and confusing. A shorthand for the virus is influenza A(H1N1)v (where v indicates variant), which has been chosen by WHO's Global Influenza Surveillance Network for specific nomenclature of viruses to distinguish them from seasonal influenza A(H1N1) viruses and A(H1N1) swine influenza viruses.

There are several recent examples where influenza viruses of animal origin have occasionally transmitted to humans. Some have also transmitted occasionally from human to human. The most obvious example being the avian A(H5N1) influenza, 'bird flu', which has been circulating in East and Southeast Asia for more than a decade, and which causes severe infections and deaths in the region. However, human-to-human transmissions of A(H5N1) and other avian influenza have been very limited [14]. Influenza A(H1N1)v is the first animal influenza for some years to have adapted sufficiently to be referred to as a human influenza.

### 2 Important features

Each pandemic is different and there are always a series of unknowns when a new influenza virus emerges and causes a pandemic. ECDC refers to the most important of these as the 'known unknowns' [15,16,37,57] (see Figure 2). Some of these remain unknown or at least unclear, but for several of the unknowns data are becoming available from many affected countries, notably from North America, but also from countries in the southern hemisphere experiencing the pandemic and now increasingly from European countries.

4

<sup>&</sup>lt;sup>1</sup> The virus is not genetically related to the single human swine flu infection recently detected in a human in Europe [http://www.eurosurveillance.org/ViewArticle.aspx?ArticleId=19120, Personal communication to ECDC A Hay WHO Influenza Collaborating Centre, May 2009]

<sup>&</sup>lt;sup>2</sup> Information on the spread of the pandemic is being updated regularly on WHO websites (<a href="http://www.who.int/csr/disease/swineflu/en/index.html">http://www.who.int/csr/disease/swineflu/en/index.html</a>) and information on the spread in the European Union/EEA countries can be found on ECDC website (<a href="http://ecdc.europa.eu/en/healthtopics/Pages/Influenza A(H1N1)">http://ecdc.europa.eu/en/healthtopics/Pages/Influenza A(H1N1)</a> Outbreak.aspx).

Figure 2. For any future pandemic virus – what can and cannot be assumed?

#### What probably can be assumed: What cannot be assumed:

#### Known knowns

- Modes of transmission (droplet, direct and indirect contact)
- Broad incubation period and serial interval
- At what stage a person is infectious
- Broad clinical presentation and case definition (what influenza looks like)
- The general effectiveness of personal hygiene measures (frequent hand washing, using tissues properly, staying at home when you get ill)
- That in temperate zones transmission will be lower in the spring and summer than in the autumn and winter

#### Known unknowns

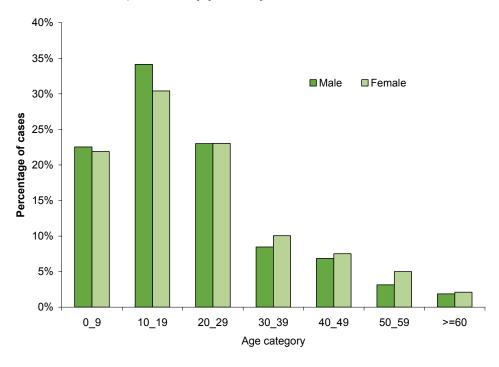
- Antigenic type and phenotype
- Susceptibility/resistance to antivirals
- Age-groups and clinical groups most affected
- Age-groups with most transmission
- Clinical attack rates
- Pathogenicity (case-fatality rates)
- 'Severity' of the pandemic
- Precise parameters needed for modelling and forecasting (serial interval, R<sub>o</sub>)
- Precise clinical case definition
- The duration, shape, number and tempo of the waves of infection
- Will new virus dominate over seasonal type A influenza?
- Complicating conditions (super-infections)
- The effectiveness of interventions and counter-measures including pharmaceuticals
- The safety of pharmaceutical interventions

### 2.1 Basic epidemiology

#### 2.1.1 Age and sex

The observed age distribution is unusual and different from seasonal influenza, being skewed towards younger age groups [46,17,6]. There is a marked underrepresentation of infections in people over 65 years of age, who make up only 2% of reported cases. In Europe, among the reported cases the cases tend to be young: median age being 25 years in those who acquired the infection during travel, and 13 years in those domestically infected. Nearly 80% of cases are in individuals under 30 years of age [46,50,6,17,18] (see Figure 3).

Figure 3. Distribution by age and gender of individual case reports of influenza A(H1N1)v infection, 28 EU/EEA countries, as of 6 July (n=6560)



This is more than can be explained by initial case finding focusing on returning travellers in the age group of 20–29 year-olds, and secondary spread in schools [46,17]. There are also some laboratory results from serology consistent with a finding that older people may be less affected due to some enduring immunological memory of an earlier influenza A(H1N1) infection with a similar phenotype [5]. Males and females are equally affected [18].

#### 2.2 Disease characteristics

#### 2.2.1. Modes of transmission

There is no evidence to date suggesting that the virus spreads in any different way from other human influenza, i.e. by droplets from coughing and sneezing and direct and indirect contact with respiratory secretions from infected persons [1]. There is no evidence suggesting unusual transmission routes for influenza and no reason to suggest transmission through food [34].

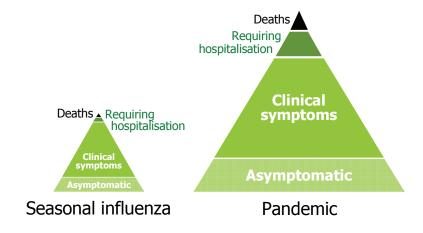
#### 2.2.2 Spectrum of disease – clinical features

Among the simple cases reported early on, the only notable clinical feature that differs to date from seasonal influenza are some reports of more gastroenteric symptoms than are common for seasonal influenza [46]. But these gastrointestinal symptoms have always been accompanied by other more usual signs of influenza [46]. The distribution of symptoms in Europe is very similar to that described from the USA, with the proportion of patients reporting gastrointestinal symptoms being 24% [18]. There are also preliminary reports that the incubation period may have a longer tail than usually observed. The results to date are: median 3–4 days, range 1–7 days [58].

#### 2.2.3 Asymptomatic cases

There are some indications of asymptomatic cases from contact tracing in Europe [18]. However, it will be some time before it is known what proportion of infected people develop the disease [26]. Two plausible assumptions based on previous experience are 33% and 50% of infections being asymptomatic [19,28]. A more precise figure will best be derived from planned serological studies.

Figure 4. Seasonal influenza compared to pandemic — proportions of types of cases



#### 2.2.4 Ease of transmission – effective reproductive number

There have already been estimates of the basic reproductive rate (R³), which all lie between 1 and 2 (with some outliers); the range 1.4 to 1.6 being most probable [24]. As would be expected for a pandemic, this is higher than the value observed for seasonal influenza but in line with previous pandemics [15,29]. Effective reproductive number is being measured or monitored in some countries and values up to 2 have been observed in countries where transmission in intense, notably in southern hemisphere temperate countries [24,26,45], though higher figures should be expected in closed communities such as schools.

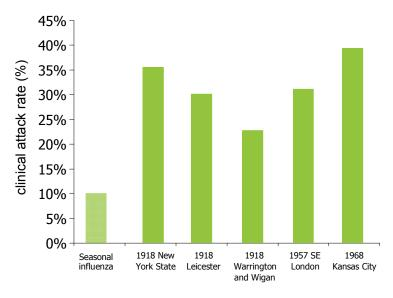
3

<sup>&</sup>lt;sup>3</sup> Technically it is preferable to refer to 'R' (the effective reproductive number) rather than 'Ro' (the basic reproductive number) since the latter assumes a fully susceptible population when it is already apparent that there are some persons who are immune to infection.

#### 2.2.5 Clinical attack rate4

In previous pandemics it was unusual to observe population clinical attack rates of less than 20%, while for seasonal influenza, rates are usually between 5% and 10% [28]. However, this pandemic may be unusual since it seems that older people may be missing from those infected. This notwithstanding, it will be safer to assume higher attack rates of 30% as planning assumptions recognising that planning assumptions represent the reasonable worse-case scenarios [20,52].

Figure 5. Numbers affected in seasonal influenza epidemics and pandemics (overall clinical attack rate in previous pandemics)



In a study conducted in Mexico, a figure of 30% was observed in one community [24]. While lower figures have been observed in North America, notably in New York City, where a telephone survey gave a figure of 7% [42], transmission took place in May 2009 in the northern hemisphere when the United States in particular was still in the initiation phase of its pandemic wave.

<sup>4</sup> Technically, the three 'rates' (clinical attack, hospitalisation and case fatality rates) should be called 'ratios' as they are proportions and do not have a time component as all rates should. The 'clinical attack rate' is the proportion of the population that is infected and has symptoms (i.e. asymptomatic infections are excluded). When considered for a pandemic, it can extend over the whole first wave period and mean the 'cumulative attack rate'. The 'hospitalisation rate' is the proportion of those affected (with symptoms) that are ill enough to go to hospital, while the 'case fatality rate' is the proportion of those affected who die as a direct or indirect consequence of their infection.

7

25% Initiation Acceleration Peak Declining

20% - 15% - 10% - 1 2 3 4 5 6 7 8 9 10 11 12

Figure 6. Idealised national curve for planning, Europe 2009

Single-wave profile showing proportion of new clinical cases, consultations, hospitalisations or deaths by week. Based on London, second wave 1918.

For planning purposes, there are four components of a pandemic wave: Initiation, Acceleration, Peak and Decline. The percentage on the vertical axis represents the proportion of all those infected in the first wave that are infected in the different phases After the decline there may be a second, and even a third wave, before influenza settles back down to its seasonal pattern again. The seasonal flu is usually worse than the years before the pandemic because it is invigorated with new genetic material. The same four phases actually apply to epidemics as well. This particular wave has been given an erratic initiation phase representing what is happening in Europe in the summer and perhaps early autumn, when there are small outbreaks and it is not clear when each country will enter their acceleration phase. However, no pandemic has ever behaved in quite so neat a way as shown here. Pandemics do not follow set patterns and each one is different. It is also important that this is a national curve. The local curves are narrower and with a higher central peak, i.e. local pandemic spread is shorter and sharper but also highly variable.

In the United States, generally, attack rates have been lower than in Mexico, at around 7% to 10% at the population level in affected areas and 20% in confined outbreaks. This is no different from seasonal influenza [49,48,6,7,28]. Given the time of year, this probably does not represent the final cumulative clinical attack rate, which is always higher for pandemic than seasonal viruses (see Figure 5).

In Europe focal outbreaks in closed communities observed attack rates have been higher. In school outbreaks in the UK and France figures of around 30% and 50% have been reported [31,27]. No serological data are yet available. As is the case with other human influenza infections, there will probably be many mild and asymptomatic cases [17,28]. Certainly in New York most of those affected did not consult a doctor [55].

#### 2.2.6 Hospitalisation rate

As yet this is a difficult figure to derive for Europe. A rate observed from reported cases for the United States (11%) is correct but should not be used for planning, as it will be an overestimate because of the mild nature of most cases [6]. In some European countries, initial cases were offered isolation in hospital as a way of preventing onward transmission resulting in seeming high rates [18]. Many of those people would not have needed hospital care in normal circumstances. In making planning estimates for Europe, the denominators (total number of cases) are especially sensitive to how intensively surveillance is being undertaken. An overall hospitalisation rate for Europe at present is around 5–6% [18]. The data for the United Kingdom up to early July (with an observed hospitalisation rate of 1–2%) has the advantage that patients have generally not been hospitalised for infection control purposes. The denominator is also likely to be more complete than most, as it is derived from vigorous case finding and contact tracing [18]. Generally, as the focus of reporting moves from all cases to hospitalised cases, it can be expected that hospitalisation rates will seem to rise, but without any change in the underlying data. Therefore, at present, the 1–2% rate would seem a reasonable one to use for planning purposes. However, it always needs to be remembered that while national pandemic waves are spread out over three months, local waves are shorter and higher. This needs to be considered for planning local responses [36].

#### 2.2.7 Case fatality rate (CFR)

This is difficult to estimate with great accuracy at this stage and it should anyway be remembered that it is a measure that is sensitive to social factors [62]. In Mexico, case ascertainment has favoured detecting patients with more severe illness, so a report of a CFR of just over 1% (119 deaths among 10 962 cases) gives a misleadingly

high case fatality rate [59]. An indirect method gave a value of 0.4% [24], while estimates for the United States give a figure of 0.5% to 1% [13]. This is somewhat above what is considered normal for seasonal influenza. In Europe, the initial figure is also around 1%, but that is again certainly an overestimate [18]. In the first affected country in Europe (the United Kingdom) the observed rate, with data as of 15 July 2009, was 0.3% (28 deaths in 10 649 confirmed cases) [32]. This is not that different from what has been observed in modelling studies [24]. This rate will have been quite accurate given that the UK's initial policy of very active case is likely to have given a more complete denominator than in countries with less active case finding. Equally, the rate can now be expected to seem to rise as case finding and laboratory testing have become less active in the UK. Even so, the figure of 0.3% will be an overestimate since the denominator will be incomplete due to very mild cases and a figure between 0.1% and 0.2% may be nearer the true figure at this stage. Given the seeming immunity to the pandemic strain in older age groups (that usually experience higher risk of severe disease and death), it is quite possible that the overall CFR for this pandemic will be lower than the one for seasonal influenza. However, it needs to be borne in mind that because of this being a pandemic strain — and therefore many more people will be affected than for seasonal flu — it remains most likely that there will be higher numbers of actual deaths (and hospitalisations) than experienced in even a bad seasonal influenza winter.

#### 2.2.8 Planning assumptions

From the above considerations, it is possible to revise previous generic planning assumptions and this has been done by two European countries [19,20].

Figure 7. Revised planning assumptions for the pandemic – first wave A(H1N1) 2009 Note: These figures should not be used for predictions

Clinical attack rate	30%
Peak clinical attack rate	6.5% (local planning assumptions 4.5% to 8%) per week
Complication rate	15% of clinical cases
Hospitalisation rate	2% of clinical cases
Case fatality rate	0.1% to 0.2% (cannot exclude up to 0.35%) of clinical cases
Peak absence rate	12% of workforce

These assumptions represent a reasonable worst case applying to one European country (the United Kingdom) with data available as of July 2009. They should not be used for predictions.

Courtesy of Department of Health, UK, http://www.dh.gov.uk/en/Publicationsandstatistics/Publications/PublicationsPolicyAndGuidance/DH 102892

#### 2.2.9 Risk groups for hospitalisation and severe disease

- **People with underlying chronic diseases:** In an initial published study from California of 553 probable and confirmed infections with A(H1N1), 30 people were hospitalised because of needing care. Nineteen of the 30 patients had underlying chronic conditions, which have been in decreasing frequency: asthma or chronic obstructive airways disease, diabetes, immunocompromise, chronic cardiovascular disease (not simple hypertension), chronic renal failure, epilepsy (seizure disorders) and malignancy [7]. Another published study highlighted massive or morbid obesity in adults though it is increasingly considered that massive obesity is a proxy for other chronic medical conditions such as respiratory insufficiency [8]. The largest dataset reported to date (n=302) is based on deaths reported to CDC in the United States and this finds the current risk groups as pregnant women, children under two years of age and people with the chronic underlying conditions listed above, plus chronic neurological and neuromuscular disorders. These underlying conditions are present in 70% of the people dying or experiencing severe disease [6].
- **Pregnant women:** A published study from the USA has identified pregnant women infected with A(H1N1) 2009 as being four to five times as likely to be hospitalised as pregnant women overall, though the absolute risk for infected pregnant women being hospitalised remains low, at around 0.32 per 100 000 [37].

- Young children: There are no published studies of this group as yet but it is noticeable that in association with the pandemic affecting the USA the group that has shown the highest hospitalisation rates is children under two years of age [9].
- **Older people:** There are a number of analyses indicating that people of 65 years and older are noticeably underrepresented in reported infections and hospitalisations compared to what is seen for seasonal influenza [50,44]. Normally, in the United States people of 65 years and older would account for nearly 50% of hospitalisations with confirmed seasonal influenza, but with A(H1N1) 2009 the figure is less than 5% [6]. This is consistent with the fact that many older people are immune due to prior exposure to a similar virus in the early 1950s or earlier [5]. However, as might be expected when one of the minority of older people who is susceptible is infected with A(H1N1) 2009, they seem to have a high likelihood of needing hospital care and a high case fatality rate [6].
- **People without risk factors:** There are limited reports of severe disease and deaths in people without any underlying disease or other condition though it should be remembered that these occur also with seasonal influenza [50,6].

From these data and analyses it is possible to derive a list of risk groups, i.e. groups experiencing more severe infections than the general population.

#### Figure 8. Risk groups for the pandemic (H1N1) 2009

The following groups are considered more at risk of experiencing severe disease through infection with influenza A(H1N1) 2009:

- People with chronic conditions in the following categories:

  - chronic respiratory diseases; (though not isolated mild hypertension); chronic readiovascular diseases (though not isolated mild hypertension); chronic metabolic disorders (notably diabetes); chronic renal and hepatic diseases; persons with deficient immunity (congenital or acquired); chronic neurological or neuromuscular conditions; and any other condition that impairs a person's immunity or prejudices their respiratory (breathing) function, including severe or morbid obesity.

Note: These categories will be subject to amendment and development as more data become available. These are very similar underlying conditions that serve as risk factors for seasonal influenza. What is especially different from seasonal influenza is that the older age groups (over the age of 60 years) without underlying conditions are relatively unaffected by the andemic strain.

- Young children (especially those under two years).

#### 2.3 Features of the virus

#### 2.3.1 Genetic stability

To date all the isolates of the pandemic virus have shown little genetic variation and no indication of reassortment with other viruses [9,12,33].

#### 2.3.2 Susceptibility to antivirals and antiviral resistance

Based on genetic evidence, the indications are that the neuraminidase inhibitors oseltamivir and zanamivir will be effective treatments, but that the virus will be resistant to adamantenes (amantidine). With many people on antivirals, it is to be expected that some viruses will appear with markers of antiviral resistance as it has been seen with other human influenzas (ECDC 2009f, WHO 2009e). Indeed, a few isolates of the pandemic virus have been reported resistant to oseltamivir with a few cases of verified primary resistance — i.e. a virus acquired by a person who was seemingly on oseltamivir [60,61,12]. All of the isolates have been susceptible to zanamivir. One of the secondary cases was detected in Europe and four were in Japan, where there is particularly close surveillance [21,12]. There must, however, be concern that genetic reassortment could take place with circulating oseltamivirresistant viruses, as has happened with at least one other virus of swine origin [21].

#### 2.3.3 Pathogenicity of the virus

There are no reports of known genetic markers associated with severe disease, and initial animal challenges show that although the virus does cause disease, the results are considerably less severe than, for instance, for the highly pathogenic influenza A(H5N1), but somewhat more pathogenic than seasonal influenza A(H1N1) [23,39,40,12].

#### 2.3.4 Immunity

Laboratory studies are being undertaken and they show some cross-reactivity in sera from older people. Epidemiological data from the US also indicate that older age groups may be less affected. Viruses of the same subtype, A(H1N1), have been responsible for seasonal influenza during several years, but that subtype is quite

different from the current one. It is very unlikely that the current influenza vaccine against seasonal A(H1N1) will give any protection against the pandemic A(H1N1). Most of the genes of the novel virus are similar to genes that have developed in pigs — independently of human H1N1 viruses — probably since 1918 [5].

#### 2.4 Severity

Many national authorities consider it important to have an assessment of the 'severity' of a pandemic so as to determine a proportionate response [62,63]. However, it is difficult to classify pandemics, as the experience of people, organisations and societies may differ because severity can vary from country to country and even from place to place within a country. It can also change over time and there are important social and societal factors, including the vulnerability of populations, capacity for response, the available healthcare and the level of advance planning and preparedness. Severity can also be seen either from the individual angle (people who are infected experience a severe disease — even though they may be few), or from a societal angle (many people are away from work and critical services are threatened — even though the disease may be relatively mild).

It is difficult at this stage to comment on severity in EU Member States when there has been so little experience in Europe. It is especially difficult to place the impact and effect of this pandemic virus into the mild, moderate and severe categories preferred by WHO. However, what is known so far from the North American and limited European experience is as follows:

- **Hospitalisation and case fatality rate.** From the United States' initial observed experience, about 11% of the confirmed cases have been hospitalised and the case fatality rate is 0.4% [6]. The limited information to date for Europe (mostly from the UK) suggests lower rates [18,52]. Because of the seeming underrepresentation of older people among those infected, the fatality rate in Europe may be less than for a moderate influenza season like 2008–09. However, it is important to realise that only because of the high numbers that will be infected, the absolute number of people requiring hospital care and/or dying in the first wave in the autumn and winter will probably be higher than seen in any normal winter. Experience from the southern hemisphere countries shows that particular pressures may be felt by the hospital services and, within those, the services for critically ill patients who might benefit from intensive care, artificial ventilation and ECMO [36].
- **Number of people being ill with respiratory illnesses at any one time.** This correlates to the pressure on the health services to deal with these patients. The limited experience from North America suggests this is manageable as long as the public are not alarmed into coming forward and there are not other epidemics of illness taking place [54]. What will be more difficult in the autumn and winter in Europe is when there are steep local peaks of transmission and especially when epidemics of the pandemic virus are laid on top of other seasonal respiratory viruses, influenza and otherwise.
- **Critical services functioning.** So far there have been no reports of the peak prevalence of people off ill or caring for others as causing any problems in any affected countries globally.
- Certain groups experiencing severe illness or dying unexpectedly. Here there have been unexpected findings as there is both an underrepresentation of older people and three groups who are suffering more than it would be expected with seasonal flu, namely people under age 65 with chronic but treatable illnesses, pregnant women and very young children (see Figure 8). These three groups are overrepresented in those falling ill and dying in the United States.

Given this experience it would seem that most well-prepared European Member States should be able to cope with this pandemic in its present form in the summer months. However, it is in the autumn and winter in Europe that the pressure will come and there is a need for final preparations in the healthcare sector for these seasons [36].

#### 2.4.1 Potential worsening of severity

However, it must also be remembered that, historically, pandemic viruses are quite capable of worsening their impact over time (this happened in 1918–19 and 1968–69 in some European countries) and so severity will need to be monitored, especially given the possibility of the virus acquiring genetic material associated with pathogenicity or antiviral resistance for humans [36].

### 3 Areas of particular uncertainty

# 3.1 Mix of influenza viruses that will be circulating this coming autumn and winter in Europe

No prediction can be made about this at present. The pattern in the southern hemisphere in their winter is mixed. In some countries the pandemic virus is predominating while in others the pattern is more mixed [61,13]. Also it is not clear what sampling and testing strategy is being used by the countries concerned (for example whether B

viruses are being included). It is important that plans for immunising the conventional risk groups with the seasonal vaccine go ahead in Europe [44,11].

## 3.2 Likely timing and pattern of spread of the virus in Europe in the summer, autumn and winter

The exact timing is impossible to predict, especially for individual countries. This pandemic virus is transmitting in Europe in the warmer months and though its transmission may be blunted by the closure of schools some of that effect may be offset by children mixing elsewhere [2]. Also seeming declines in the reporting of numbers of cases in affected countries will now become more difficult to interpret as affected countries follow WHO's and ECDC's guidance to move to different indicators [64,24]. It seems likely that in the summer there will be outbreaks in a number of countries and that transmission will continue in the affected countries, as it is doing in the USA [9]. Given the experience in the southern hemisphere, it is certain that pandemic waves will affect countries though it is uncertain when these will come and in which countries first. A number of European countries have experienced initiation phase outbreaks over the summer months, at least for a while, despite it being the summer months [32]. It would be prudent for European countries to prepare for early pandemic waves, even if in fact they do not eventually come until later in the autumn and winter [36,61]. Countries in their final planning will need to recall that local epidemics may be shorter but sharper than the overall pandemic wave in the country (having higher incidence of people needing care and unavailable for work) [36,20].

#### 3.3 Shedding of viruses and infectivity

As yet there are no data on how long infected people shed viruses for or how long they are infectious (the latter will be a shorter period of time than the former). This is important for informing infection control activities in healthcare setting and the community.

## 3.4 Proportion of hospitalised cases requiring intensive care and respiratory support

This is especially important information for determining the needs for intensive care in European Member States.

#### 3.5 Relative and attributable risk of more severe disease

While the risk groups are becoming clearer, there are as yet no estimates of relative, attributable risk or absolute risk. The one exception is concerning pregnant women [37]. The the absolute risk — 'how likely am I (or my child) to be hospitalised if I am infected with this virus?' — is especially important for allowing the public and clinicians to make informed choices on early treatment with antivirals or vaccination when specific pandemic 2009 vaccines become available.

#### 3.6 Pathological processes underlying severe disease

There is no information as yet as to whether the causes of death and responses to the infections in humans are the same as for seasonal influenza or otherwise. This is important for informing treatment strategies.

## **Next steps for ECDC**

In addition to close surveillance of cases in the EU, ECDC will continue to closely monitor the situation in North America and the temperate countries of the southern hemisphere. It is from these countries that further information for the parameters listed above will come — in addition to the information from the European Union. ECDC will continuously provide information through its website and update this risk assessment as needed. For rapid updates, please see the Situation Reports published on the ECDC Pandemic 2009 website: http://ecdc.europa.eu/en/healthtopics/Pages/Influenza A(H1N1) Outbreak.aspx

## Date of next planned update

1 September 2009

## References

- 1. Brankston G, Gitterman G, Hirji J, Lemieux C, Gardam M. Transmission of influenza A in human beings. <u>Lancet Infectious</u> <u>Diseases 2007; 7 (4):257–265.</u>
- 2. Cauchemez S et al. Closing schools during an influenza pandemic: A review. Lancet Infectious Diseases 2009(9)8;473-481. Available from:
  - http://www.thelancet.com/journals/laninf/article/PIIS1473-3099(09)70176-8/abstract.
- Centers for Disease Control and Prevention. Swine influenza A (H1N1) infection in two children Southern California, March–April 2009. MMWR Morb Mortal Wkly Rep. 2009 Apr 24;58(15):400–2.
- 4. Centers for Disease Control and Prevention. Novel Influenza A (H1N1) Virus Infections Worldwide, May 6, 2009 MMWR May 8, 2009 / 58(17);453-458.
- 5. Centers for Disease Control and Prevention. CDC Serum Cross-Reactive Antibody Response to a Novel Influenza A (H1N1) Virus After Vaccination with Seasonal Influenza Vaccine. MMWR May 22, 2009/58(19):521–524.
- 6. Centers for Disease Control and Prevention. ACIP Meeting July 31. Fiore A. Novel influenza A(H1N1) Epidemiology update. Available from: <a href="http://www.cdc.gov/vaccines/recs/ACIP/downloads/mtg-slides-jul09-flu/02-Flu-Fiore.pdf">http://www.cdc.gov/vaccines/recs/ACIP/downloads/mtg-slides-jul09-flu/02-Flu-Fiore.pdf</a>
- 7. Centers for Disease Control and Prevention. Hospitalized Patients with Novel Influenza A (H1N1) Virus Infection California, April—May, 2009. MMWR May 22, 2009/58(19);536-541.
- 8. Centers for Disease Control and Prevention. Intensive-Care Patients With Severe Novel Influenza A (H1N1) Virus Infection Michigan, June 2009. MMWR 58.
- 9. Centers for Disease Control and Prevention. Fluview a weekly influenza surveillance report. Available from: <a href="http://www.cdc.gov/flu/weekly/">http://www.cdc.gov/flu/weekly/</a>
- 10. Centers for Disease Control and Prevention. Press briefing transcript May 28th 2009. Available from: <a href="http://www.cdc.gov/media/transcripts/2009/t090528.htm">http://www.cdc.gov/media/transcripts/2009/t090528.htm</a>.
- 11. Centers for Disease Control and Prevention. Prevention and control of seasonal influenza with vaccines. MMWR 2009;58:1-52 . Available from: <a href="http://www.cdc.gov/mmwr/preview/mmwrhtml/rr5808a1.htm">http://www.cdc.gov/mmwr/preview/mmwrhtml/rr5808a1.htm</a>
- 12. Centers for Disease Control and Prevention. ACIP Meeting July 31. Klimov A. Virology and immunology update. Available from: <a href="http://www.cdc.gov/vaccines/recs/ACIP/downloads/mtg-slides-jul09-flu/04-Flu-Klimov.pdf">http://www.cdc.gov/vaccines/recs/ACIP/downloads/mtg-slides-jul09-flu/04-Flu-Klimov.pdf</a>
- 13. Centers for Disease Control and Prevention. ACIP Meeting July 31. Mott J. Novel influenza epidemiology update International. Available from: <a href="http://www.cdc.gov/vaccines/recs/ACIP/downloads/mtg-slides-jul09-flu/03-Flu-Mott.pdf">http://www.cdc.gov/vaccines/recs/ACIP/downloads/mtg-slides-jul09-flu/03-Flu-Mott.pdf</a>
- 14. ECDC. The public health risk from highly pathogenic avian influenza viruses emerging in Europe with specific reference to influenza type A/H5N1. June 1 2006 (online). Available from:

  <a href="http://ecdc.europa.eu/en/publications/Publications/0606">http://ecdc.europa.eu/en/publications/Publications/0606</a> TER The Public Health Risk from Highly Pathogenic Avian I nfluenza Viruses Emerging in Europe.pdf
- 15. ECDC. Working Group Influenza Surveillance in a Pandemic, August 2007. Available from:

  <a href="http://ecdc.europa.eu/en/healthtopics/Documents/0708">http://ecdc.europa.eu/en/healthtopics/Documents/0708</a> Pandemic Influenza%20 Influenza Surveillance in a Pandemic c.pdf</a>
- 16. ECDC. Surveillance and studies in a pandemic in Europe, June 2009. Available from: http://ecdc.europa.eu/en/publications/Publications/0906 TER Surveillance and Studies in a Pandemic in Europe.pdf
- 17. ECDC working group on influenza A(H1N1)v. Preliminary analysis of influenza A(H1N1)v individual and aggregated case reports from EU and EFTA countries. Eurosurveillance 2009, 14(23). Available from: http://www.eurosurveillance.org/ViewArticle.aspx?ArticleId=19238
- 18. ECDC. Analysis of influenza A(H1N1)v individual case reports in EU and EEA countries. Update 9 July 2009. Available from:
  - http://ecdc.europa.eu/en/healthtopics/Documents/090709 Influenza A(H1N1) Analysis of individual data EU EEA-EFTA.pdf
- 19. ECDC. Public Health Development Planning Assumptions for the First Wave of Pandemic A(H1N1) 2009 in Europe, July 29 2009. Available <a href="https://example.com/here/beats/base
- 20. ECDC. Meeting Report: European pandemic planning assumptions. January 2009. Available from:

  <a href="http://ecdc.europa.eu/en/publications/Publications/0901">http://ecdc.europa.eu/en/publications/Publications/0901</a> MER European Pandemic Influenza Planning Assumptions.pd

  f
- 21. ECDC. First isolation of a secondary oseltamivir-resistant A(H1N1)v strain in Denmark, 1 July 2009. Available from:

  <a href="http://ecdc.europa.eu/en/healthtopics/Documents/0906">http://ecdc.europa.eu/en/healthtopics/Documents/0906</a> Influenza AH1N1 ECDC Threat Assessment First isolation of

  <a href="mailto-assessment-line">a secondary oseltamivir resistant strain in Denmark.pdf</a>
- 22. ECDC. Reassortment seasonal influenza virus and swine influenza virus in Saskatchewan, Canada, 9 July 2009. Available from: http://ecdc.europa.eu/en/healthtopics/Documents/0907\_TA\_Swine\_influenza\_Canada.pdf
- 23. ECDC. Pathogenicity and transmissibility of pandemic influenza A(H1N1)v results from an animal model. Available here.
- 24. ECDC. Meeting report: Surveillance and studies in a pandemic: Fourth meeting of the SSiaP working group. July 2009. available from:
  - http://ecdc.europa.eu/en/publications/Publications/0908 MER Surveillance and Studies in a Pandemic Meeting Report.pdf

- 25. Fraser C, Donnelly CA, Cauchemez S et al. Pandemic potential of a strain of influenza A(H1N1): early findings. Science Express, 11 May 2009, doi 10.1126/science.1176062.
- 26. Garske T, Legrand J, Donnelly CA, Ward H, Cahchemez S, Fraser C, Ferguson NM, Ghani AC. Assessing the severity of the novel influenza A/H1N1 pandemic. BMJ. 2009; 339:b2840. Available from: http://www.bmj.com/cgi/content/full/339/jul14\_3/b2840
- 27. Guinard A, Grout D, Durand C, Schwoebel V. Outbreak of influenza A(H1N1)v without travel history in a school in the Toulouse district, France, June 2009. Eursurveillance 2009; 14(27). Available from: <a href="http://www.eurosurveillance.org/viewArticle.aspx?ArticleId=19265">http://www.eurosurveillance.org/viewArticle.aspx?ArticleId=19265</a>
- 28. Hayward AC, Kovar J, Bermingham A, Edmunds J, Johnson AM, Knott F et al. The community burden of influenza and influenza like illness in England Early results from the MRC Flu Watch Study. Poster 5-011, Third ESWI Conference, Portugal 14–17 Sept 2008. Programme book 114. Available from:

  <a href="http://www.eswi.org/userfiles/files/TEIC">http://www.eswi.org/userfiles/files/TEIC</a> programmebook</a>
- 29. Hall IM, Gani R, Hughes HE, Leach S. Real-time epidemic forecasting for pandemic influenza. Epidemiol Inf. 2007 Apr;135(3):372-85. Epub 2006 Aug 24
- 30. Health Protection Agency. Epidemiology of new influenza A(H1N1) virus infection, United Kingdom, April–June 2009. Eurosurveillance 2009; 14(22). Available from: <a href="http://www.eurosurveillance.org/ViewArticle.aspx?ArticleId=19232">http://www.eurosurveillance.org/ViewArticle.aspx?ArticleId=19232</a>
- 31. Health Protection Agency West Midlands. Preliminary descriptive epidemiology of a large school outbreak of influenza A(H1N1)v in the West Midlands, United Kingdom, May 2009. Eurosurveillance 2009, 14:27. Available from: http://www.eurosurveillance.org/ViewArticle.aspx?ArticleId=19264
- 32. Health Protection Agency. HPA Weekly National Influenza Report 16 July 2009 (Week 29). Available from: http://www.hpa.org.uk/web/HPAwebFile/HPAweb C/1247728935374
- 33. Health Protection Agency. HPA Weekly National Influenza Report 30 July 2009 (Week 31). Available from: <a href="http://www.hpa.org.uk/web/HPAwebFile/HPAweb">http://www.hpa.org.uk/web/HPAwebFile/HPAweb</a> C/1248940851283
- 34. INFOSAN. Information Note No. 2/2009 Human-animal interface aspects of Influenza A/H1N1. Available from: http://www.who.int/foodsafety/fs\_management/No\_02\_influenza\_Apr09\_en\_rev1.pdf
- 35. Irvine RM, Brown IH. Novel H1N1 influenza in people: global spread from an animal source. Vet Rec 2009; 5777–8.
- 36. Jakab Z. Pandemic 2009–10. ECDC's future look and risk assessment. Briefing to the Swedish Presidency Informal Council, Jönköping, Sweden, July 6th 2009. Speaking notes. Available from: <a href="http://ecdc.europa.eu/en/press/news/Documents/0907">http://ecdc.europa.eu/en/press/news/Documents/0907</a> ZJ Pandemic 2009 2010 Future Look and Risk Assessment.pdf. Presentation available from: <a href="http://ecdc.europa.eu/en/press/news/Documents/0907">http://ecdc.europa.eu/en/press/news/Documents/0907</a> ZJ Presentation on the 2009 2010 Pandemics.ppt
- 37. Jamieson D, Honein M, Rasmussen S, Williams J, Swerdlow D, Biggerstaff M et al. H1N1 2009 influenza virus infection during pregnancy in the USA. Lancet 2009; July 29, 2009. doi:10.1016/S0140-6736(09)61304-0. Available from: http://www.thelancet.com/journals/lancet/article/PIIS0140-6736(09)61304-0/abstract
- 38. Lipsitch M, Riley S, Cauchemez S, Ghani AC, Ferguson NM. Managing and Reducing Uncertainty in an Emerging Influenza Pandemic. NEJM. 2009. doi 10.1056/nejmp0904380 Available from: http://content.nejm.org/cgi/reprint/NEJMp0904380.pdf
- 39. Maines TR et al. Transmission and Pathogenesis of Swine-Origin 2009 A(H1N1) Influenza Viruses in Ferrets and Mice. Science 2009. Published online July 2 2009. Abstract available at: <a href="http://www.scienceonline.org/cgi/content/abstract/1177238">http://www.scienceonline.org/cgi/content/abstract/1177238</a>
- 40. Munster VJ et al. Pathogenesis and Transmission of Swine-Origin 2009 A(H1N1) Influenza Virus in Ferrets. Science 2009. Published online July 2 2009. Abstract available at: <a href="http://www.scienceonline.org/cgi/content/abstract/1177127">http://www.scienceonline.org/cgi/content/abstract/1177127</a>
- 41. Nava GM, Attene-Ramos MS, Ang JK, Escorcia M. Origins of the new influenza A(H1N1) virus: time to take action. Eurosurveillance 2009; 14(22). Available from: <a href="http://www.eurosurveillance.org/ViewArticle.aspx?ArticleId=19228">http://www.eurosurveillance.org/ViewArticle.aspx?ArticleId=19228</a>
- 42. New York City Department of Health and Mental Hygiene. Results of Survey, June 10th 2009. Available from: http://www.nyc.gov/html/doh/html/pr2009/pr041-09.shtml
- 43. Newman AP, Reisdorf E, Beinemann J, Uyeki TM, Balish A, Shu B, et al. Human case of swine influenza A(H1N1) triple reassortant virus infection, Wisconsin. Emerg Infect Dis. 2008;14(9):1470-23.
- 44. Nicoll A, Ciancio B, Tsolova S, Blank PR, Yilmaz C. The scientific basis for offering seasonal influenza immunisation to risk groups in Europe. Eurosurveillance. 2008;13(43). Available from: <a href="http://www.eurosurveillance.org/ViewArticle.aspx?ArticleId=19018">http://www.eurosurveillance.org/ViewArticle.aspx?ArticleId=19018</a>
- 45. Nishiura H, Wilson N, Baker M. Estimating the reproduction number of the novel influenza A virus (H1N1) in a Southern Hemisphere setting: preliminary estimate in New Zealand. New Zealand Med J 2009;122, No. 1299. Available from: <a href="http://www.nzma.org.nz/journal/122-1299/3722/">http://www.nzma.org.nz/journal/122-1299/3722/</a>
- 46. Novel Swine-Origin Influenza A (H1N1) Virus Investigation Team. Emergence of a Novel Swine-Origin Influenza A (H1N1) Virus in Humans. N Engl J Med 2009;360 (doi 10.1056/NEJMoa0903810). Available from: http://content.nejm.org/cgi/content/full/NEJMoa0903810?resourcetype=HWCIT
- 47. Olsen CW, Karasin AI, Carman S, Li Y, Bastien N, Ojkic D, et al. Triple reassortant H3N2 influenza A viruses, Canada, 2005. Emerg Infect Dis. 2006;12(7):1132–5.
- 48. Public Health Agency of Canada 2009. Surveillance. Pandemic (H1N1) 2009 outbreak epidemiological update. Available from: <a href="https://www.phac-aspc.gc.ca/alert-alerte/swine-porcine/surveillance-eng.php">www.phac-aspc.gc.ca/alert-alerte/swine-porcine/surveillance-eng.php</a>.

- 49. Secretaria de Salud Mexico. Situación actual de la epidemia. Available from: http://portal.salud.gob.mx/descargas/pdf/influenza/situacion\_actual\_epidemia\_250609.pdf.
- 50. Thompson WW, Shay DK, Weintraub E, Brammer L. Influenza-associated hospitalizations in the United States. JAMA 2004;292:1333–40.
- 51. Trifonov V, Khiabanian H, Greenbaum B, Rabadan R. The origin of the recent swine influenza A(H1N1) virus infecting humans. <u>Euro Surveill. 2009;14(17):pii=19193</u>
- 52. UK Cabinet Office and Department of Health. Swineflu UK Planning Assumptions July 16 2009. Available from: http://www.cabinetoffice.gov.uk/media/225195/20090716-planningassumptions.pdf
- 53. Van Reeth K, Nicoll A. A human case of swine influenza virus infection in Europe implications for human health and research. EuroSurveill. 2009;14(7):pii=19124. Available from: http://www.eurosurveillance.org/ViewArticleaspx?ArticleId=19124
- 54. Weisfuse I. Presentation to ECDC on Outbreak of Influenza A(H1N1)v in New York. Webcast available from: http://ecdc.europa.eu/en/News\_Media/Webcasts/
- 55. Weifuse I. Personal communication (e-mail). 8 July 2009.
- 56. WHO. Pandemic influenza preparedness and response. WHO guidance document April 2009. Available from: http://www.who.int/csr/disease/influenza/pipquidance2009/en/index.html
- 57. WHO. Global surveillance during an influenza pandemic April 2009. Available from: http://www.who.int/csr/resources/publications/swineflu/surveillance/en/index.html
- 58. WHO. Media Briefing Dr Keiji Fukuda, Assistant Director-General for Health Security and Environment, World Health Organization May 9th 2009. Available from: http://www.who.int/mediacentre/swineflu\_presstranscript\_2009\_05\_04.pdf
- 59. WHO. Situation Report No 58. July 7th 2009. Available from: http://www.who.int/csr/don/2009\_07\_06/en/index.html
- 60. WHO. Viruses resistant to oseltamivir (Tamiflu) identified. Available from: http://www.who.int/csr/disease/swineflu/notes/h1n1 antiviral resistance 20090708/en/index.html
- 61. WHO. Virtual press conference July 7th (transcript). Available from: http://www.who.int/mediacentre/Pandemic h1n1 presstranscript 2009 07 07.pdf
- 62. WHO. Considerations for assessing the severity of an influenza pandemic WER 29 May 2009; vol. 84:(22)197–202. Available from: <a href="http://www.who.int/wer/2009/wer8422.pdf">http://www.who.int/wer/2009/wer8422.pdf</a>
- 63. WHO. Summary report of a High-Level Consultation: new influenza A (H1N1) May 18th 2009. Available from <a href="http://www.who.int/csr/resources/publications/swineflu/High Level Consultation 18 May 2009.pdf">http://www.who.int/csr/resources/publications/swineflu/High Level Consultation 18 May 2009.pdf</a>
- 64. WHO. Human infection with pandemic (H1N1) 2009 virus: updated interim WHO guidance on global surveillance. 10 July 2009. Available from: http://www.who.int/csr/disease/swineflu/WHO\_case\_definition\_swine\_flu\_2009\_04\_29.pdf

**Contact for further information and comment:** PHE.H1N1v@ecdc.europa.eu (preferably marked in the subject field "Interim Risk Assessment").