

The following preliminary mumps surveillance report covers the year 2009 and aims to provide an overview of surveillance systems and selected epidemiological characteristics of mumps European level.

### **Methods**

We requested mumps data in aggregated format, consisting of the number of cases in specified agegroups. Standardized forms were used to collect information on vaccination status, laboratory confirmation, hospitalisation and deaths. Data were collected retrospectively in 2010. The following report provides an overview for the countries with epidemiological data obtained through mandatory notifications systems covering total national populations. Cases meeting the requirements for national surveillance, including clinical, laboratoryconfirmed, and epidemiologically linked cases, were analyzed. Country and age-specific incidence were calculated using the population estimates from Eurostat.<sup>1</sup> Population estimates from 2008 were used for the UK because the 2009 population was not available.

### Surveillance systems

Twenty-six EUVAC.NET-participating conducted surveillance for mumps based on a mandatory notification system covering the total population.<sup>2</sup> In December 2008, the Netherlands introduced a mandatory reporting of laboratoryconfirmed and epidemiologically linked cases.3

In Germany mumps is a notifiable disease in five of the 16 federal states. Switzerland, France and Belgium conduct sentinel surveillance systems for mumps. In Austria and Turkey mumps is not a notifiable disease.

# **Results**


### Incidence

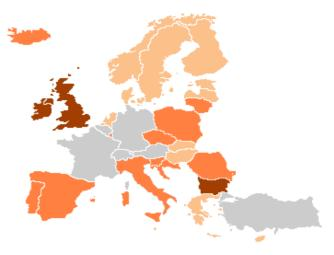
A total of 21,300 mumps cases was reported from 26 countries that provided epidemiological data based on mandatory notification systems covering the total country population for 2009 (table 1). The incidence category of reported mumps cases per 100,000 inhabitants is shown in figure 1. The overall incidence was 6.1 per 100,000.

The highest incidences were reported from Ireland, Bulgaria and UK, with 81.6, 14.6 and 14.2 cases per 100,000 inhabitants, respectively. Most cases (58%; n=12,294) were reported from the UK (n=8,663) and

Ireland (n=3,629), contributing to 41% and 17% respectively of all cases reported for 2009.

Figure 1. Incidence category of reported mumps cases per 100,000 inhabitants, 2009



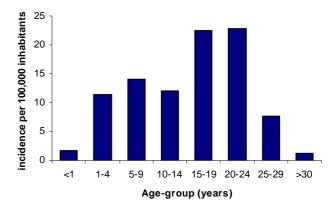


# Age distribution

Data on the specified age-groups was known in 21,011 cases (99%). These were distributed between age-groups with 67 (0.3%) aged <1 year, 1,713 (8%) aged 1-4 years, 2,523 (12%) aged 5-9 years, 2,211 (11%) aged 10-14 years, 4,619 (22%) aged 15-19 years, 5,120 (25%) aged 20-24 years, 1,843 (9%) aged 25-29 years, and 2,800 (13%) older than 30 years. The incidence was highest among adolescents aged 20-24 years, (22.8 per 100,000) and among those aged 15-19 years (22.5 per 100,000 inhabitants).

Romania reported 57 cases in age categories 25-34 and 58 cases with more than 35 years.

Figure 2. Incidence of reported mumps cases by age-group, 2009

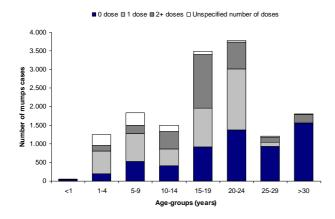


### Vaccination status

The vaccination status was known in 14,976 (70%) of all reported mumps cases (Table 2). Of these, 5,991 (40%) were unvaccinated, 4,654 (31%) were vaccinated with one dose, 3,367 (22%) were vaccinated with at least two doses, and 964 (5%) were vaccinated with an unspecified number of doses. Table 2 shows the number and proportion of mumps cases by vaccination status for each country. Figure 2 shows the age distribution of mumps cases with a known vaccination status.

Of those with a known vaccination status the majority of cases younger than 25 years of age were vaccinated with one or two doses (63%, 7,509/11,901), while the majority of those aged over 25 years (82%, 2,494/3,012) had never been vaccinated.

Figure 2. Number of mumps cases with a known vaccination status by age-group, 2009 (n=14,913)



63 cases with unknown age-group not shown

## Hospitalisations and complications

Data on hospitalisation status was provided from 20 countries (table 3). There were 693 reported hospitalised mumps cases in connection with mumps (4%). Most were aged 20-24 years (23%, n=159), followed by those aged 15-19 years. (19%, n=135), and those aged less than 10 years (15%, n=109).

Information on the number of cases with complications related to mumps was provided from 17 countries (table 3) where a total of 458 cases with complications were reported. Most cases with complications were aged 20-24 years (26%, n=121), followed by those aged 15-19 years (21%, n=98,) and those aged and over 30 years (16%, n=71).

## **Comments**

The number of reported mumps cases is comparable to the previous year. Such figures must also take into consideration that in December 2008 mumps became a notifiable disease in the Netherlands and therefore this country is only

included for the first time in 2009 in our European assessment.

Since 2000, we have observed a declining trend in the number of reported mumps cases<sup>3</sup>; nevertheless, outbreaks of mumps occurring in 2009 were documented in the Netherlands<sup>3</sup>, in England and Wales,<sup>5,6</sup> and in the former Yugoslav Republic of Macedonia <sup>7</sup>. Except for the latter outbreak, the majority of cases had been previously vaccinated. Our European assessment from 26 countries is showing a similar picture: 60% of the cases with a known vaccination status were vaccinated with at least one dose, of whom 23% with two doses.

We observed a high degree of variation in the epidemiological picture among reporting countries. Comparisons between countries have to be made with caution because of different reporting procedures: nine reported countries laboratory-confirmed cases whereas reported clinical cases without laboratory confirmation. The majority of cases were reported by the UK, Ireland, Bulgaria, Spain and Poland. In most of these countries a resurgence of mumps have been described not only in 2009 but over the last years.8-11

A number of factors have been suggested to explain the resurgence of mumps in populations where a high proportion of people have received two doses of MMR vaccine. These include waning immunity, lack of boosting due to diminished circulation of the virus, possible mismatch between with vaccine strain component and the circulating wild strain, and the high threshold necessary for herd immunity. Moreover, it is well established that in contrast to the measles and rubella vaccine component, the mumps component of the MMR vaccine does not provide the same high levels of protection, and at least two doses are necessary. 12

The analysis of age-specific incidences showed that adolescents and young adults were the most affected. These are also the age-groups at increased risk of some of the complications: orchitis or oophoritis are virtually limited to post-puberty. An increased risk of mumps infection has been reported among males in Ireland and in Israel. <sup>14,15</sup> The factors implicated need to be further studied. The format of the data available meant we could not analyse the cases by gender thereby limiting our analysis.

To improve the quality of our epidemiological assessment there is a need to collect information in a case-based format, including laboratory confirmation. Moreover, genotyping could be

useful to the ultimate aim of an accurate European picture which can inform vaccination policies.

### References

- 1 Eurostat. Statistical Office of the European Communities. http://epp.eurostat.ec.europa.eu (accessed May 14, 2009).
- 2 .ECDC Annual Epidemiological Report on communicable disease in Europe, 2009.
- 3 Whelan J, van Binnendijk R, Greenland K et al. Ongoing mumps outbreak in a student population with high vaccination coverage, Netherlands, 2010. Euro Surveill. 2010;15(17):pii=19554. Available online:

http://www.eurosurveillance.org/ViewArticle.aspx?ArticleId=19554

- 4 EUVAC.NET Mumps Surveillance Report 2000-2007. Available at http://www.euvac.net/graphics/euvac/pdf/mumps\_report.pdf
- 5 Health Protection Report. Laboratory confirmed number of mumps cases in England and Wales: update to end-November 2009. Volume 4 No 2; 15 January 2010. Available at <a href="http://www.hpa.org.uk/hpr/archives/2010/news0210.htm#mmps">http://www.hpa.org.uk/hpr/archives/2010/news0210.htm#mmps</a>
- 6 Roberts C, Porter-Jones G, Crocker J et al. Mumps outbreak on the island of Anglesey, North Wales, December 2008-January 2009. Euro Surveill. 2009 Feb 5;14(5). pii: 19109.
- 7 Kuzmanovska G, Polozhani A, Mikik V et al. Mumps outbreak in the former Yugoslav Republic of Macedonia, January 2008 June 2009: epidemiology and control measures. Euro Surveill. 2010;15(23):pii=19586. Available online: http://www.eurosurveillance.org/ViewArticle.aspx?ArticleId=19586
- 8 Kojouharova M, Kurchatova A, Marinova L et al.. Mumps outbreak in Bulgaria, 2007: a preliminary report. Euro Surveill. 2007;12(12):pii=3162. Available online: http://www.eurosurveillance.org/ViewArticle.aspx?ArticleId=3162
- 9 Gee S, O'Flanagan D, Fitzgerald M et al.. Mumps in Ireland, 2004-2008. Euro Surveill. 2008;13(18):pii=18857. Available online: <a href="http://www.eurosurveillance.org/ViewArticle.aspx?Articleld=18857">http://www.eurosurveillance.org/ViewArticle.aspx?Articleld=18857</a>
- 10 Castilla J, Fernández Alonso M, García Cenoz et al. Resurgence of mumps in the vaccine era. Factors involved in an outbreak in Navarre, Spain, 2006-2007. Med Clin (Barc). 2009 Nov 28;133(20):777-82.
- 11 Cohen C, White JM, Savage EJ, et al.. Vaccine effectiveness estimates, 2004-2005 mumps outbreak, England. Emerg Infect Dis. 2007 Jan;13(1):12-7.

- 12 Dayan GH, Rubin S. Mumps outbreaks in vaccinated populations: are available mumps vaccines effective enough to prevent outbreaks? Clin Infect Dis. 2008 Dec 1;47(11):1458-67.
- 13 Quinlisk MP. Mumps control today. J Infect Dis. 2010 Sep 1;202(5):655-6.
- 14 Carr MJ, Moss E, Waters A, et al. Molecular Epidemiological Evaluation of the Recent Resurgence in Mumps Virus in Ireland. J Clin Microbiol. 2010 Jul 21.
- 15 Stein-Zamir C, Shoob H, Abramson N et al. Mumps outbreak in Jerusalem affecting mainly male adolescents. Euro Surveill. 2009;14(50):pii=19440. Available online:

http://www.eurosurveillance.org/ViewArticle.aspx?ArticleId=19440

### Reporters

Sabrina Bacci

Issued: 23 September 2010 Updated: 17 August 2011

### **Contributors**

Henrik Bang produced the map and collected the data supplied by the EUVAC.NET participants, who also provided comments: Austria: Gabriela El Belazi, Federal Ministry for Health; Belgium: Didier Hue, Scientific Institute of Public Health; Bulgaria: Mira Kojouharova and Lili Mirinova, National Centre of Infectious and Parasitic Diseases; Croatia: Iva Pem Novosel and Bernard Kaic, National Institute of Public Health; Cyprus: Chrystalla Hadjianastassiou, Medical and Public Health Services; Czech Republic, Bohumir Kriz, National Institute of Public Health; Denmark: Annette Hartvig Christiansen, Statens Serum Institut; Estonia: Natalia Kerbo, Health Board; Finland, Irja Davidkin, National Institute for Health and Welfare; France: Isabelle Bonmarin, Institut de Veille Sanitaire; Germany: Anette Siedler, Robert Koch Institut; Greece: Danai Pervanidou, Hellenic Centre for Disease Control and Prevention; Hungary: Zsuzsanna Molnár and Katalin Kaszás, National Center for Epidemiology; Iceland: Thorolfur Gudnason, Directorate of Health; Ireland: Sarah Gee and Suzanne Cotter, Health Protection Surveillance Centre; Italy: Stefania Iannazzo, Maria Grazia Pompa, Corrado Cenci, Lucia Virtuani, Ministry of Welfare; Latvia: Larisa Savrasova and Juris Peevoscikovs, Public Health Agency; Lithuania: Egle Valikoniene, Centre for Communicable Diseases and AIDS; Luxemburg: Norbert Charlé, Direction de la Santé; Malta: Jackie Maistre Melillo, Health Division; the Netherlands: Susan Hahne, National Institute of Public Health and the Environment, Norway: Øistein Løvoll and Elmira Flem, National Institute of Public Health; Poland: Pawel Stefanoff and Iwona Pradowska, National Institute of Hygiene; Portugal: Teresa Fernandes, Directorate General of Health; Romania, Adriana Pistol, Institute of Public Health; Slovakia: Jarmila Lancova and Helena Hudecova, Public Health Authority; Slovenia: Maja Praprotnik and Alenka Kraigher, Institute of Public Health; Spain: Josefa Masa and Isabel Peña-Rey Lorenzo, Instituto de Salud Carlos III; Switzerland, Jean-Luc Richard, Federal office of public health; Sweden: Tiia Lepp, Swedish Institute for Infectious Disease Control; UK: Antoaneta Bukasa and Joanne White, Health Protection Agency.

Table 1. Number, incidence, and proportion of laboratory-confirmed mumps cases, 2009

	Number	of cases (i	ncidence per 1	Laboratory confirmed cases (%)			
	2008		200	09	2009		
Bulgaria	5,582	73.1	1,111	14.6	185	17%	
Croatia	93	2.1	57	1.3	0	0%	
Cyprus	3	0.4	5	0.6	4	80%	
Czech Re- public	399	3.8	357	3.4	284	80%	
Denmark	24	0.4	17	0.3	17	100%	
Estonia	14	1	11	8.0	0	0%	
Finland	5	0.1	2	0	2	100%	
Greece	5	0.04	21	0.2	3	14%	
Hungary	14	0.1	5	0	5	100%	
Iceland	0	0	4	1.3	4	100%	
Ireland	1,385	31.5	3,629	81.6	1,375	38%	
Italy	997	1.7	1103	1.8	0	0%	
Latvia	6	0.3	1	0	1	100%	
Lithuania	82	2.4	74	2.2	0	0%	
Luxemburg	23	4.8	25	5.1	25	100%	
Malta	7	1.7	0	0	0	100%	
Netherlands	-	-	73	0.4	52	71%	
Norway	16	0.3	12	0.3	12	100%	
Poland	3,271	8.6	2,954	7.7	1	0%	
Portugal	140	1.3	154	1.4	9	6%	
Romania	2,302	10.7	784	3.6	0	0%	
Slovakia	5	0.1	5	0.1	5	100%	
Slovenia	32	1.6	27	1.3	3	11%	
Spain	3,734	8.2	2,174	4.7	184	8%	
Sweden	52	0.6	32	0.3	21	66%	
UK	2,443	4	8,663	14.2	8,663	100%	
Total	20,634	6.3	21,048	6.1	10,855	0.51	

Table 2. Mumps cases by country and by vaccination status, 200

	0 do	ses	1 do	ose	≥ 2 d	oses		ecified of doses	Unknow nation	
	n	%	n	%	n	%	n	%	n	%
Bulgaria	30	3%	481	43%	150	14%	0	0%	450	41%
Croatia	9	16%	3	5%	21	37%	0	0%	24	42%
Cyprus	0	0%	2	40%	2	40%	0	0%	1	20%
Czech Repu- blic	94	26%	7	2%	253	71%	3	1%	0	0%
Denmark	6	35%	6	35%	2	12%	0	0%	3	18%
Estonia	2	18%	6	55%	1	9%	0	0%	2	18%
Finland	2	100%	0	0%	0	0%	0	0%	0	0%
Greece	2	10%	1	5%	1	5%	16	76%	1	5%
Hungary	3	60%	1	20%	1	20%	0	0%	0	0%
Iceland	0	0%	0	0%	0	0%	0	0%	4	100%
Ireland	257	7%	381	10%	562	15%	0	0%	2429	67%
Italy	328	30%	0	0%	0	0%	510	46%	265	24%
Latvia	0	0%	0	0%	0	0%	0	0%	1	100%
Lithuania	22	30%	0	0%	0	0%	52	70%	0	0%
Luxemburg	0	0%	0	0%	1	4%	1	4%	23	92%
Malta	0	-	0	-	0	-	0	-	0	-
the Nether- lands	42	58%	12	16%	14	19%	1	1%	4	5%
Norway	1	8%	1	8%	0	0%	1	8%	9	75%
Poland	1190	40%	1023	35%	105	4%	0	0%	636	22%
Portugal	20	13%	46	30%	46	30%	11	7%	31	20%
Romania	0	0%	0	0%	0	0%	0	0%	784	100%
Slovakia	0	0%	0	0%	4	80%	0	0%	1	20%
Slovenia	9	33%	0	0%	3	11%	3	11%	12	44%
Spain	218	10%	165	8%	393	18%	363	17%	1035	48%
Sweden	11	34%	5	16%	2	6%	3	9%	11	34%
UK	3745	43%	2514	29%	1806	21%	0	0%	598	7%
Total	5.991	28%	4.654	22%	3.367	16%	964	5%	6.324	30%

Table 3. Number and percentage of hospitalised cases and cases with mumps-related complications, 2009

	Hospita	lised	Cases with	Cases with complications		
	Number	%	Number	%		
Bulgaria	274	25%	176	16%		
Croatia	n/a	-	n/a	-		
Cyprus	0	0%	0	0%		
Czech Republic	71	20%	53	15%		
Denmark	6	35%	2	12%		
Estonia	0	0%	0	0%		
Finland	0	0%	0	0%		
Greece	20	95%	0	0%		
Hungary	0	0%	0	0%		
Iceland	0	0%	0	0%		
Ireland*	75	10%	120	17%		
Italy	47	4%	n/a	-		
Latvia	1	100%	1	100%		
Lithuania	n/a	-	n/a	-		
Luxemburg	n/a	-	n/a	-		
Malta	0	0%	0	-		
the Netherlands	7	10%	13	18%		
Norway	1	8%	0	0%		
Poland	35	1%	n/a	-		
Portugal	3	2%	n/a	-		
Romania	n/a	-	n/a	-		
Slovakia	0	0%	0	0%		
Slovenia	1	4%	0	0%		
Spain	n/a	-	n/a	-		
Sweden	n/a	-	n/a	-		
UK	152	2%	93	1%		
Total †	693	4%	458	4%		

n/a = not available

All rights reserved. No part of this report may be reproduced by any means, or transmitted, or translated into machine language without written permission of EUVAC.NET. EUVAC.NET is funded by the European Centre for Disease Prevention and Control (ECDC) and the Statens Serum Institut (SSI). Prior to February 2009, EUVAC.NET received funding from the European Commission (DG SANCO). Neither the aforementioned agencies, nor any person acting on their behalf is liable for any use made of the information published.

<sup>\*</sup>Ireland, Hospitalisation status was reported for 770 cases; complication status was reported for 700 cases

<sup>&</sup>lt;sup>†</sup> The denominator is from the countries reporting on hospitalised cases, 20 countries (n=17,224) and from the countries reporting on cases with complications, 17 countries (n=11,003)

<sup>©</sup> Copyright 2010 EUVAC.NET