Tuberculosis surveillance and monitoring in Europe 2019



Geographical

Outcome cohort

Case-linked data

Lost to follow-up

Still on treatment

Not evaluated

coverage

reporting Cases notified

Success

Died

Failed

World Health Organization Europe

2017 data

Bulgaria

Total population at 23 April 2018 by EUROSTAT: 7 101 859

TB case notifications, 2017

Total number of cases	14	63
Notification rate per 100000	20.6	
New ^a and relapses	1 408	
New ^a and relapses notification rate per 100 000	19.8	
Pulmonary	1 101	(75.3%)
of which microscopy-positive	571	(51.9%)
of which laboratory-confirmed	675	(61.3%)
Laboratory-confirmed TB cases	696	(47.6%)
Mean age of new native TB cases	47.4 years	
Mean age of new foreign TB cases	44.8 years	
Foreign origin of all TB cases	6	(0.4%)
New (not previously treated)	1 2 7 2	(86.9%)

^a Cases with unknown previous treatment included in new cases

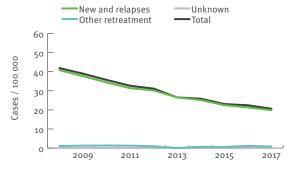
Drug resistance surveillance and TB/HIV coinfection, 2017

Completeness of DRS data ^a	Yes	
Completeness of HIV data [♭]	Yes	
Case-linked data reporting	Yes	
Cases with DST results	607	(87.2%)
Estimated RR-TB among notified pulmonary cases N, (best–low–high)	44-27-61	
Pulmonary MDR-TB cases notified	24	(4.0%)
of which XDR-TB cases	1	(4.3%)
Notified MDR-TB	24	(4.0%)
of which XDR-TB cases	1	(4.3%)
TB cases tested for HIV	1204	(82.3%)
HIV-positive TB cases	3	(0.2%)
of these on ART	3	(100.0%)

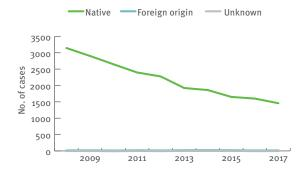
National coverage 100% or culturing ≥ 90%, C+/all TB cases > 50%, DST done for C+ > 75%, EQA ≥ 95%.
 ^b More than 50% of TB cases with reported HIV status.

more of

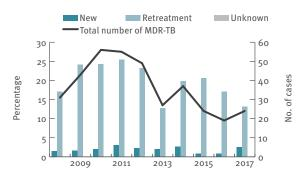
TB notification rates by treatment history, 2008–2017



TB cases by geographical origin, 2008–2017



MDR-TB cases by previous treatment history, 2008–2017



(100.0%)
 ^a Treatment outcome as presented is treatment outcome after 12 months.
 ^b Treatment outcome as presented is treatment outcome after 24 months.
 ^b Treatment outcome as presented is treatment outcome after 24 months.
 ^b Treatment outcome as presented is treatment outcome after 24 months.
 ^b Treatment outcome as presented is treatment outcome after 24 months.

Treatment outcome monitoring

National

New culture positive

pulmonary TB cases notified in 2016^a

Yes

652

(85.6%)

(8.0%)

(2.3%)

(3.5%)

(0.6%)

(0.0%)

558

15

23

4

0

All MDR-TB cases

notified in 2015^b

24

(58.3%)

(20.8%)

(8.3%)

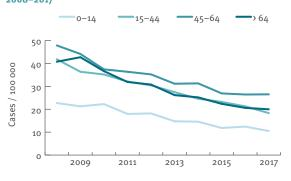
(12.5%)

(0.0%)

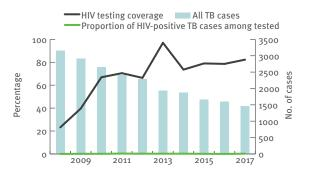
(0.0%)

14

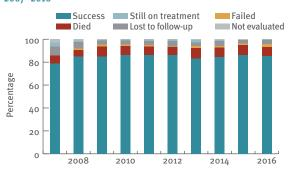
New and relapsed TB cases – notification rates by age group, 2008–2017



TB/HIV coinfection, 2008-2017



Treatment outcome, new culture-confirmed pulmonary TB cases, 2007–2016



Source: European Centre for Disease Prevention and Control/WHO Regional Office for Europe. Tuberculosis surveillance and monitoring in Europe 2019 – 2017 data. Stockholm: ECDC; 2019

© European Centre for Disease Prevention and Control/WHO Regional Office for Europe, 2019