Tuberculosis surveillance and monitoring in Europe 2019





2017 data

Ireland

Total population at 23 April 2018 by EUROSTAT: 4 784 383

TB case notifications, 2017

Total number of cases	318	
Notification rate per 100 000	6.6	
New ^a and relapses	301	
New ^a and relapses notification rate per 100 000	6.3	
Pulmonary	210	(66.0%)
of which microscopy-positive	78	(37.1%)
of which laboratory-confirmed	158	(75.2%)
Laboratory-confirmed TB cases	214	(67.3%)
Mean age of new native TB cases	51.5 years	
Mean age of new foreign TB cases	35.2 years	
Foreign origin of all TB cases	144	(45.3%)
New (not previously treated)	301	(94.7%)

a Cases with unknown previous treatment included in new cases.

Drug resistance surveillance and TB/HIV coinfection, 2017

Completeness of DRS data ^a	Yes	
Completeness of HIV datab	No	
Case-linked data reporting	Yes	
Cases with DST results	196	(91.6%)
Estimated RR-TB among notified pulmonary cases N, (best-low-high)	2-0-7	
Pulmonary MDR-TB cases notified	5	(3.4%)
of which XDR-TB cases	1	(20.0%)
Notified MDR-TB	5	(2.6%)
of which XDR-TB cases	1	(20.0%)
TB cases tested for HIV	102	(32.1%)
HIV-positive TB cases	14	(13.7%)
of these on ART	7	(50.0%)

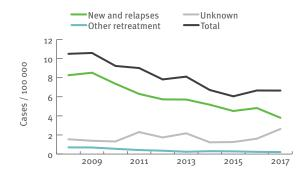
 $[^]a$ National coverage 100% or culturing \ge 90%, C+/all TB cases > 50%, DST done for C+ > 75%, EQA \ge 95%. b More than 50% of TB cases with reported HIV status.

Treatment outcome monitoring

Geographical coverage	Na	tional		
Outcome cohort	New culture positive pulmonary TB cases notified in 2016 ^a		All MDR-TB cases notified in 2015 ^b	
Case-linked data reporting	Yes			
Cases notified	131		1	
Success	60	(45.8%)	0	(0.0%)
Died	6	(4.6%)	0	(0.0%)
Failed	0	(0.0%)	0	(0.0%)
Lost to follow-up	1	(0.8%)	0	(0.0%)
Still on treatment	3	(2.3%)	1	(100.0%)
Not evaluated	61	(46.6%)	0	(0.0%)

^a Treatment outcome as presented is treatment outcome after 12 months. ^b Treatment outcome as presented is treatment outcome after 24 months.

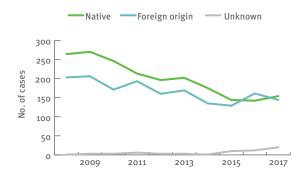
TB notification rates by treatment history, 2008-2017



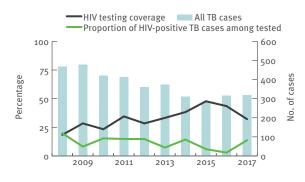
New and relapsed TB cases - notification rates by age group, 2008-2017



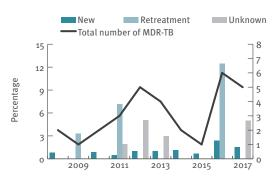
TB cases by geographical origin, 2008-2017



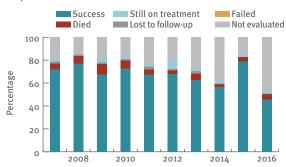
TB/HIV coinfection, 2008-2017



MDR-TB cases by previous treatment history, 2008-2017



Treatment outcome, new culture-confirmed pulmonary TB cases, 2007-2016



Source: European Centre for Disease Prevention and Control/WHO Regional Office for Europe. Tuberculosis surveillance and monitoring in Europe 2019 – 2017 data. Stockholm: ECDC; 2019