Tuberculosis surveillance and monitoring in Europe 2018.



2016 data

Hungar

Total population at 22 September 2017 by EUROSTAT: 9855571

Tuberculosis case notifications, 2016

Total number of cases	786	
Notification rate per 100 000	8.0	
New* & relapses	737	
New* & relapses notification rate per 100 000	7.5	
Pulmonary	757	(96.3%)
of which microscopy-positive	252	(33.3%)
of which laboratory confirmed	396	(52.3%)
Laboratory-confirmed TB cases	404	(51.4%)
Mean age of new native TB cases	53.7 years	
Mean age of new foreign TB cases	36.6 years	
Foreign origin of all TB cases	30	(3.8%)
New (not previously treated)	677	(86.1%)

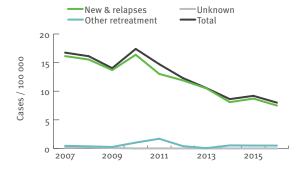
* Cases with unknown previous treatment included in new cases.

Drug resistance surveillance & TB-HIV

Completeness of DRS data*	Yes	
Completeness of HIV data**	No	
Case-linked data reporting	Yes	
Cases with DST results	340	(84.2%)
Estimated RR-TB among notified pulmonary cases N, (best–low–high)	30-17-43	
Pulmonary MDR TB cases notified	18	(5.4%)
of which XDR TB cases	7	(46.7%)
Notified MDR TB	18	(5.3%)
of which XDR TB cases	7	(46.7%)
TB cases tested for HIV	19	(2.4%)
HIV-positive TB cases	1	(5.3%)
of these on antiretroviral therapy	-	-

* National coverage 100% or culturing 90%, C+/All TB cases 50%, DST done for C+ 75%, EQA 95%. ** More than 50% of TB cases with reported HIV status.

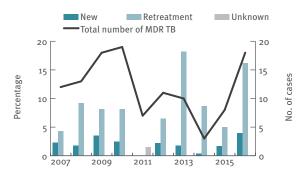
Tuberculosis notification rates by treatment history, 2007–2016



Tuberculosis cases by geographical origin, 2007–2016

Native Foreign origin ----- Unknown 2000 1500 No. of cases 1000 500 0 2007 2009 2011 2013 2015

MDR TB cases by previous treatment history,2007-2016

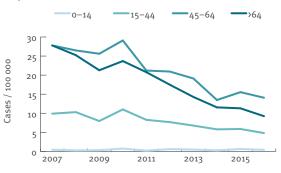


Treatment outcome monitoring

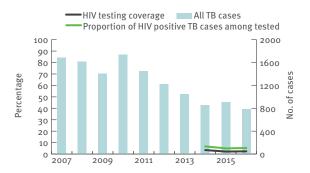
Geographical coverage	National				
Outcome cohort	New culture positive pulmonary TB cases notified in 2015*			R TB cases d in 2014**	
Case-linked data reporting	Yes				
Cases notified	366		3		
Success	224	(61.2%)	3	(100.0%)	
Died	55	(15.0%)	0	(0.0%)	
Failed	4	(1.1%)	0	(0.0%)	
Lost to follow-up	48	(13.1%)	0	(0.0%)	
Still on treatment	17	(4.6%)	0	(0.0%)	
Not evaluated	18	(4.9%)	0	(0.0%)	

* Treatment outcome as presented is treatment outcome after 12 months. ** Treatment outcome as presented is treatment outcome after 24 months.

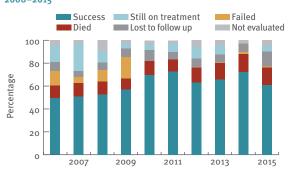
New and relapsed TB cases - notification rates by age group, 2007-2016



TB-HIV co-infection, 2007–2016



Treatment outcome, new culture-confirmed pulmonary TB cases, 2006-2015



Source: European Centre for Disease Prevention and Control/WHO Regional Office for Europe. Tuberculosis surveillance and monitoring in Europe 2018 – 2016 data. Stockholm: ECDC; 2018

 $\ensuremath{\mathbb{C}}$ European Centre for Disease Prevention and Control/WHO Regional Office for Europe, 2018