Tuberculosis surveillance and monitoring in Europe 2017



Czech Republic Total population at 10th August by EUROSTAT: 10538275

Tuberculosis case notifications, 2015

Total number of cases	5	518	
Notification rate per 100 000	4	4.9	
New* & relapses	508		
New* & relapses notification rate per 100 000	4	4.8	
Pulmonary	451	(87.1%)	
of which microscopy-positive	252	(55.9%)	
of which laboratory confirmed	363	(80.5%)	
Laboratory-confirmed TB cases	401	(77.4%)	
Mean age of new native TB cases	55.9	55.9 years	
Mean age of new foreign TB cases	42.6	42.6 years	
Foreign origin of all TB cases	110	(21.2%)	
New (not previously treated)	474	(91.5%)	

* Cases with unknown previous treatment included in new cases.

Drug resistance surveillance & TB-HIV co-infection, 2015

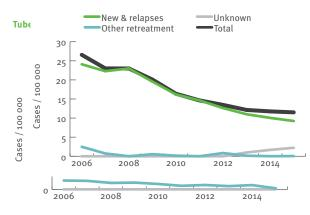
Completeness of DRS data*	Yes		
Completeness of HIV data**	No		
Case-linked data reporting	Yes		
Cases with DST results	372	(92.8%)	
Estimated MDR N, (best-low-high)	13-3-22		
Pulmonary MDR TB cases notified	10	(2.9%)	
of which XDR TB cases	1	(12.5%)	
Notified MDR TB	10	(2.7%)	
of which XDR TB cases	1	(12.5%)	
TB cases tested for HIV	183	(35.3%)	
HIV-positive TB cases	2	(1.1%)	
of these on antiretroviral therapy	-	-	

* National coverage 100% or culturing 90%, C+/All TB cases 50%, DST done for C+ 75%, EQA 95%. ** More than 50% of TB cases tested for HIV.

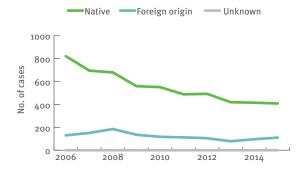
Treatment outcome monitoring

Geographical coverage	Na	tional		
Outcome cohort	New culture positive pulmonary TB cases notified in 2014*		All MDR TB cases notified in 2013**	
Case-linked data reporting	,	Yes		
Cases notified	312		0	
Success	227	(72.8%)	0	0
Died	48	(15.4%)	0	0
Failed	0	(0.0%)	0	0
Lost to follow-up	19	(6.1%)	0	0
Still on treatment	9	(2.9%)	0	0
Not evaluated	9	(2.9%)	0	0

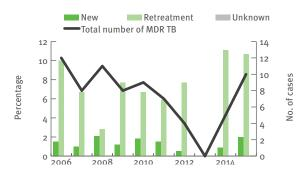
* Treatment outcome as presented is treatment outcome after 12 months. ** Treatment outcome as presented is treatment outcome after 24 months.



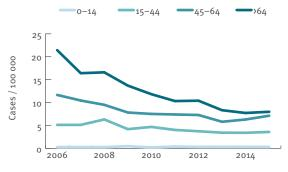
Tuberculosis cases by geographical origin, 2006–2015



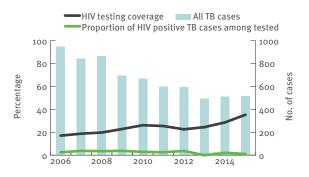
MDR TB cases by previous treatment history, 2006-2015



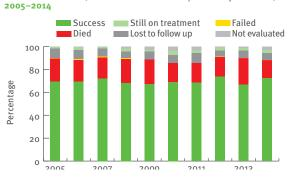
New and relapsed TB cases - notification rates by age group, 2006-2015



TB-HIV co-infection, 2006–2015



Treatment outcome, new culture-confirmed pulmonary TB cases,



Source: European Centre for Disease Prevention and Control/WHO Regional Office for Europe. Tuberculosis surveillance and monitoring in Europe 2017. Stockholm: ECDC; 2017 © European Centre for Disease Prevention and Control, 2017