Tuberculosis surveillance and monitoring in Europe 2017



Finland

Total population at 10th August 2016 by EUROSTAT: 5471753

Tuberculosis case notifications, 2015

Total number of cases	2	271	
Notification rate per 100 000	5.0		
New* & relapses	267		
New* & relapses notification rate per 100 000	4.9		
Pulmonary	204	(75.3%)	
of which microscopy-positive	64	(31.4%)	
of which laboratory confirmed	166	(81.4%)	
Laboratory-confirmed TB cases	215	(79.3%)	
Mean age of new native TB cases	69.6	years	
Mean age of new foreign TB cases	29.6	29.6 years	
Foreign origin of all TB cases	109	(40.2%)	
New (not previously treated)	258	(95.2%)	

* Cases with unknown previous treatment included in new cases.

Drug resistance surveillance & TB-HIV

Completeness of DRS data*	Yes		
Completeness of HIV data**	-		
Case-linked data reporting	Yes		
Cases with DST results	212	(98.6%)	
Estimated MDR N, (best-low-high)	10-3-17		
Pulmonary MDR TB cases notified	8	(4.9%)	
of which XDR TB cases	1	(12.5%)	
Notified MDR TB	8	(3.8%)	
of which XDR TB cases	1	(12.5%)	
TB cases tested for HIV	-	-	
HIV-positive TB cases	-	-	
of these on antiretroviral therapy	-	-	

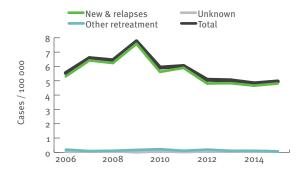
* National coverage 100% or culturing 90%, C+/All TB cases 50%, DST done for C+ 75%, EQA 95%. ** More than 50% of TB cases tested for HIV.

Treatment outcome monitoring

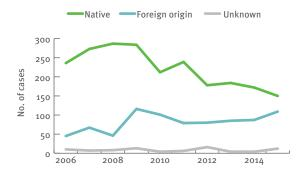
Geographical coverage	Nat	ional		
Outcome cohort	pulmona	ure positive ry TB cases d in 2014*	All MDR notified i	
Case-linked data reporting	Yes			
Cases notified	150		2	
Success	106	(70.7%)	-	-
Died	24	(16.0%)	-	-
Failed	0	(0.0%)	-	-
Lost to follow-up	0	(0.0%)	-	-
Still on treatment	4	(2.7%)	-	-
Not evaluated	16	(10.7%)	-	-

* Treatment outcome as presented is treatment outcome after 12 months. ** Treatment outcome as presented is treatment outcome after 24 months.

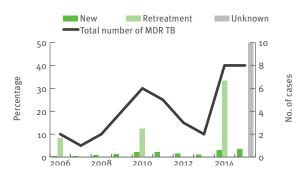




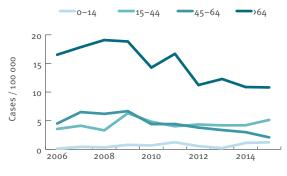
Tuberculosis cases by geographical origin, 2006–2015



MDR TB cases by previous treatment history, 2006-2015



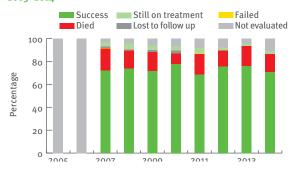
New and relapsed TB cases – notification rates by age group, 2006–2015



TB-HIV co-infection, 2006-2015

Data not available





Source: European Centre for Disease Prevention and Control/WHO Regional Office for Europe. Tuberculosis surveillance and monitoring in Europe 2017. Stockholm: ECDC; 2017 © European Centre for Disease Prevention and Control, 2017